UNIVERSIDAD DE LIMA

Facultad de Ciencias Empresariales y Económicas

Carrera de Economia

Laboratorio de Mercado de Capitales

MILA






29.03

11.49





Source: Bloomberg

	Currency	Price	1D*	5D*	30 D*	YTD*
Ā	New Sol (PEN)	3.2729	0.04%	0.13%	0.13%	1.08%
₹	Chilean Peso (CLP)	631.10	-0.14%	1.19%	1.95%	2.54%
₹	Colombian Peso (COP)	2,864.80	-0.86%	-0.79%	1.24%	-4.09%
Ā	Mexican Peso (MXN)	19.94	0.14%	2.03%	4.49%	1.43%



Base: 02/03/18=100 Source: Bloomberg

Source: Bloomberg

Fixed Income			Bid Yield	Ask Yield	
Instrument	Currency	Price	(%)	(%)	Duration
PERU 4.125 08/25/2027	USD	102.363	3.84	3.80	7.59
PERU 7.125 03/30/19	USD	103.74	2.59	2.37	0.79
PERU 7.35 07/21/25	USD	122.315	3.78	3.73	5.63
PERU 8.75 11/21/33	USD	146.603	4.55	4.50	9.74
PERU 6.55 03/14/37	USD	125.745	4.53	4.48	11.21
PERU 5.625 11/18/2050	USD	116.235	4.67	4.64	16.07
CHILE 2.25 10/30/22	USD	95.3	3.45	3.37	4.15
CHILE 3.875 08/05/20	USD	101.902	3.00	2.92	2.05
CHILE 3.625 10/30/2042	USD	92.823	4.11	4.07	15.78
COLOM 11.75 02/25/20	USD	114.223	3.24	3.14	1.56
COLOM 11.85 03/09/28	USD	159.314	4.37	4.30	6.60
COLOM 10.375 01/28/33	USD	155.755	5.03	4.91	8.73
COLOM 7.375 09/18/37	USD	124.72	5.33	5.29	11.08
COLOM 6.125 01/18/41	USD	111.548	5.26	5.23	12.51
MEX 4 10/02/23	USD	100.09	4.01	3.95	4.74
MEX5.55 01/45	USD	103.35	5.327	5.299	13.8





CEMARGOS	Colomb.	COP	9600.00	4.35			
ANDINA-A	Santia.	CLP	2388.10	3.38			
Per Turnover		Exchange	Amount (US\$)				
SQM-B		Santia.	1,155,107	,748			
COPEC		Santia.	17,235,0	66			
FALABELLA		Santia.	12,865,8	39			
ECOPETROL		Colomb.	12,835,6	78			
BSANTANDER		Santia.	7.387.0	77			

Price

8.00

1.94

Largest losses	Exchange	Amt.	Price	▼%
COLOSO	Santia.	CLP	206.00	-37.3
COLO COLO	Santia.	CLP	260.00	-13.3
MIRL	Lima	USD	0.06	-6.67
INTERBC1	Lima	PEN	4.40	-4.35

Per Volume	Exchange	Volume
VAPORES	Santia.	117,499,522
BSANTANDER	Santia.	91,330,889
CHILE	Santia.	30,074,235
SQM-B	Santia.	23,395,714
ESVAL-C	Santia.	23,000,000

MILA

Peru: The General Index of the BVL of Peru ended today's session with a positive result of +0.98%. The index maintains a cumulative positive annual trend of +5.23% in local currency, while the yield adjusted to foreign currency is +4.10%. Then, the S&P/BVL Peru SEL obtained a positive return of +0.60%, while the S&P/BVL LIMA 25 increased +0.52%. The spot PEN reached S/3.2684.

Chile: The IPSA index ended the day with a positive result of +0.30%. The sectors of the index with the upward results were Energy (+1.87%) and information Technology (+1.52%). On the other hand, the securities with the highest results were Banco de Chile (+2.10%) and Compañía de Cervecerías Unidas SA (+2.09%).

Colombia: The COLCAP index had a positive return of +1.15%. The sectors of the index with the most favorable results were Products of First Need (+1.95%) and Materials (+1.68%). On the other hand, the shares with the highest profits were Cementos Argos SA (+4.35%) and Grupo Nutresa SA (+2.63%).

Mexico: Mexico's IPC index closed today's session with a positive result of +0.78%. The sectors of the index that generated the most favorable results were Materials (+3.11%) and Telecommunications Services (+1.74%). Finally, the stocks with the highest yields were Grupo México SAB de



	Base:	04/12/17=100							
	Source: Bloomberg								
	ETFs		Curr.	Close	1D	5D	30 D	YTD	Exchange
A	iShares MSCI All	Peru Caped Index Fund	USD	42.54	0.95%	-0.12%	-2.30%	3.81%	NYSE Arca
A	iShares MSCI Ch	ile Capped	USD	49.98	0.14%	-2.71%	-5.39%	-4.18%	Cboe
A	Global X MSCI C	olombia	USD	15.35	1.45%	3.44%	-1.73%	6.32%	NYSE Arca
A	iShares MSCI Me	xico Capped	USD	44.98	0.67%	-2.22%	-10.22%	-8.74%	NYSE Arca
A	iShares MSCI Em	erging Markets	USD	46.33	1.40%	-0.22%	0.02%	-1.68%	NYSE Arca
A	Vanguard FTSE I	merging Markets	USD	45.11	1.12%	-0.13%	-0.02%	-1.55%	NYSE Arca
A	iShares Core MS	CI Emerging Markets	USD	56.14	1.10%	-0.12%	0.02%	-1.34%	NYSE Arca
A	iShares JP Morga	in Emerging Markets Bonds	USD	61.31	0.69%	0.13%	0.97%	0.91%	Cboe
-	Morgan Stanley E	merging Markets Domestic	USD	7.04	0.00%	-0.98%	-5.12%	-6.82%	New York



Source: Bloomberg

Capital Market Laboratory Coodinator: Economist Bruno Bellido Anicama Support: Lith Fernandez, Maria Pia Quijano, Jairo Trujillo, Mario Villar e-mail: pulsobursatil@ulima.edu.pe facebook: www.facebook.com/pulsobursatil.ul Phone number : 4376767 Annexes: 35340 - 35310

The content of this document is just for informational purposes. The information and opinions expressed should not be consider as recommendations for future decisions. Under any circumstances, the Capital Market Laboratory of University of Lima will be responsible for the use of the statements in this document.

universidad de lima

Facultad de Ciencias Empresariales y Económicas

Carrera de Economia

Laboratorio de Mercado de Capitales

PULSO BURSÁTIL



WORLD

	Main Indices	Close	1 D*	5 D*	1 M*	YTD*	Market Cap. (US\$ Mill.)
\blacktriangle	Dow Jones (USA)	24,635.21	0.90%	-0.71%	2.22%	-0.34%	6,745,390
\blacktriangle	Standard & Poor's 500 (USA)	2,734.62	1.08%	0.25%	3.01%	2.28%	23,838,290
\blacktriangle	NASDAQ Composite (USA)	7,554.33	1.51%	1.75%	4.78%	9.43%	11,639,826
A	Stoxx EUROPE 600 (Europe)	386.91	1.01%	-1.07%	-0.03%	-0.58%	8,896,573
A	DAX (Germany)	12,724.27	0.95%	-1.65%	-0.74%	-1.50%	1,001,198
A	FTSE 100 (United Kingdom)	7,701.77	0.31%	-0.19%	1.78%	0.18%	1,602,873
A	CAC 40 (France)	5,465.53	1.24%	-1.39%	-0.92%	2.88%	1,333,350
A	IBEX 35 (Spain)	9,632.40	1.76%	-1.98%	-4.67%	-4.10%	512,900
▼	MSCI AC Asia Pacific Index	172.13	-0.02%	-0.79%	-0.99%	-0.97%	14,669,204
A	HANG SENG (Hong kong)	30,492.91	0.08%	-0.31%	1.89%	1.92%	3,076,285
▼	SHANGHAI SE Comp. (China)	3,075.14	-0.66%	-2.11%	-0.51%	-7.02%	4,963,575
▼	NIKKEI 225 (Japon)	22,171.35	-0.14%	-1.24%	-1.34%	-2.61%	3,506,475
A	BOVESPA (Brazil)	77,239.75	0.63%	-3.60%	-10.31%	1.10%	640,028
▼	MERVAL (Argentine)	28 436 75	-0.43%	-4.14%	-0.41%	-5.42%	110.375

MERVAL (Argentine) 28,436.75 -0.43% -4.14% -0.4 *Legend: Variation 1D: 1 Day: 5D: 5 Days, 1M: 1 Month: YTD: Var % 12/31/17 to date



	Currency	Price	1 D*	5 D*	1 M*	YTD*
•	Euro	1.1659	-0.29%	0.07%	-2.44%	-2.88%
A	Yen	109.5400	0.66%	0.12%	-0.27%	-2.80%
A	Sterling Pound	1.3346	0.36%	0.28%	-1.69%	-1.24%
A	Yuan	6.4204	0.15%	0.45%	0.91%	-1.33%
A	Hong Kong Dollar	7.8456	0.03%	-0.01%	-0.05%	0.40%
A	Brazilean Real	3.7661	1.13%	3.08%	6.08%	13.83%
A	Argentine Peso	24.9781	0.03%	1.59%	17.90%	34.12%

*Legend: Variation 1D: 1 Day; 5D: 5 Days, 1M: 1 Month; YTD: Var.% 12/31/17 to date



	Commodities	Close	1 D*	5 D*	1 M*	YTD*
▼	Oro (US\$ Oz. T) (LME)	1,293.73	-0.37%	-0.61%	-0.86%	-0.72%
•	Plata (US\$ Oz. T) (LME)	16.41	-0.06%	-0.61%	0.21%	-3.13%
-	Cobre (US\$ TM) (LME)	6,844.75	0.00%	-0.30%	0.89%	-5.03%
-	Zinc (US\$ TM) (LME)	3,097.50	0.00%	1.59%	2.17%	-7.19%
▼	Petroleo WTI (US\$ Barril) (NYM)	65.81	-1.83%	-3.05%	-2.89%	10.12%
-	Estaño (US\$ TM) (LME)	20,630.00	0.00%	2.20%	-2.71%	2.66%
-	Plomo (US\$ TM) (LME)	2,446.00	0.00%	0.75%	7.79%	-1.56%
-	Molibdeno (US\$ TM) (LME)	24,880.00	0.00%	0.00%	0.02%	59.10%
•	Azúcar #11 (US\$ Libra) (NYB-ICE)	12.52	-2.11%	0.48%	6.55%	-16.76%
A	Cacao (US\$ TM) (NYB-ICE)	2,458.00	0.16%	-3.83%	-12.62%	29.30%
▼	Café Arábica (US\$ TM) (NYB-ICE)	122.75	-0.77%	1.95%	-0.81%	-6.26%



Equity									
Wall Street (Stoo	ks from S8	kP 500)							
Largest gains	Curr.	Price	▲ %	Exchange	Largest losses	Curr.	Price	▼%	Exchange
AMD UR	USD	14.4	4.88	NASDAQ CM	XEC UN	USD	88.09	-5.20	New York
DXC UN	USD	83.4	4.68	New York	SCG UN	USD	35.35	-2.62	New York
KORS UN	USD	59.84	4.27	New York	APA UN	USD	38.97	-2.58	New York
ISRG UW	USD	479.25	4.26	NASDAQ GS	PNW UN	USD	77.58	-2.55	New York
Europe (Stocks f									
Largest gains	Curr.	Price	▲ %	Exchange	Largest losses	Curr.	Price	▼%	Exchange
BPE IM	EUR	4.426	7.87	Borsa Italiana	FCA IM	EUR	18.522	-4.53	Borsa Italiar
ELIOR FP	EUR	15.28	7.30	EN Paris	BB FP	EUR	79.45	-4.51	EN Paris
OUT1V FH	EUR	5.758	6.71	Helsinki	WIE AV	EUR	22.06	-3.33	Vienna
ISAT LN	GBp	397.2	6.03	Londres	OCDO LN	GBp	872.2	-2.87	Londres

Global Overview:

United States:

The US stock market ended today with positive results among its main indices. They benefited from the May employment report, which was above expectations with 223,000 new jobs, which brought the unemployment rate to its lowest point in 18 years at 3.8%. On the other hand, salaries grew by 2.7% per year compared to 2.6% previously. Also, the solid employment report raised expectations that the Federal Reserve will raise interest rates twice as much during the year. This helped reduce the weekly decline in yelds on 10-year American Treasury bonds due to concerns over a trade war and political problems in the eurozone, leading to yelds of 2.99%. In commodities news, the price of gold closed below \$1,300, this was due to the fact that the employment report allowed the US dollar to appreciate with respect to its main rivals. In business news, snew, Google shares grew by 3.18% after it was reported that the company is increasing its market share in online advertising due to the new European Union privacy law.

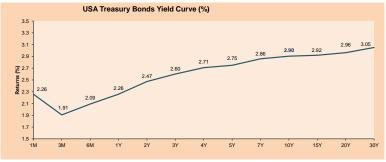
Europe:

The European market closed the day with upward results among its main indices for the improvement of the political situation in the region: In Italy, the right-wing parties The League and the 5 Star Movement reached a new agreement on Thursday afternoon with which they would revive a coalition government, with a new government proposal with Giuseppe Conte as prime minister, which is expected to alleviate the political crisis of recent days. Today was the oath and the fears disappear on new elections. The news boosted the Italian market, whose FTSE MIB index rose +1.49%, however, it is feared that this momentum will only be short term due to the analysystemic proposals of the parties. The stocks that had the highest results in Italy were banks, after having substantial losses the previous month. Also, the political situation in Spain underwent a change after Mariano Rajoy lost his vote of confidence and was replaced as prime minister by Pedro Sánchez, leader of the opposition with the Socialist Party, and as a result the Spanish index IBEX 35 closed in +1.76%. In the same way, the region obtained similar results in the Euro StoxoSO (+1.38%) and in the United Kingdom with the FTSE 100 (+0.31%).

Asia:

The Asian stock market closed the session with mixed results among its main indices, after the inclusion of MSCI did not achieve a great impact in China. Global index provider MSCI Inc. added about 230 listed Chinese shares to its flagship index Emerging Markets and other indexes. This measure is expected to attract billions of dollars of investment funds towards youn-denominated shares. However, the effect has been less than expected. On the other hand, the Central Bank of China said on Friday, that injected 155,000 million you not 2,440 million dollars in the financial market last morth, also said that it extended a sum of 80,100 million you not of state banks to support projects of infrastructure. Both liquidity injections remained unchanged with respect to the April operations. With regard to the summit between the United States and Orth Korea, Secretary of State Mike Pompeo said "We have made real progress in the last 72 hours to set the conditions" to allow the summit to be held, to end its meeting with Kim Yong, chol. For his part, the North Korean leader Kim Yong Un told the Russian Foreign Relations Minister that they are committed to denuclearization. According to President Trump, he hopes to hold the summit on June 12.

ETFs	Curr.	Close	1D	5D	30 D	YTD	Exchange
SPDR S&P 500 ETF TRUST	USD	273.60	0.98%	0.53%	3.95%	2.94%	NYSE Arca
ISHARES MSCI EMERGING MARKET	USD	46.33	1.40%	-0.22%	0.02%	-1.68%	NYSE Arca
ISHARES IBOXX USD HIGH YIELD	USD	85.19	0.23%	0.02%	0.24%	-0.30%	NYSE Arca
FINANCIAL SELECT SECTOR SPDR	USD	27.48	1.10%	-1.33%	1.22%	-1.18%	NYSE Arca
VANECK VECTORS GOLD MINERS E	USD	22.31	-0.13%	0.00%	-0.31%	-4.00%	NYSE Arca
ISHARES RUSSELL 2000 ETF	USD	163.84	0.66%	1.30%	5.94%	7.71%	NYSE Arca
SPDR GOLD SHARES	USD	122.49	-0.50%	-0.58%	-0.94%	-0.94%	NYSE Arca
ISHARES 20+ YEAR TREASURY BO	USD	120.30	-0.53%	0.80%	1.94%	-4.15%	NASDAQ GM
POWERSHARES QQQ TRUST SERIES	USD	172.74	1.57%	1.78%	6.75%	11.08%	NASDAQ GM
ISHARES NASDAQ BIOTECHNOLOGY	USD	109.84	1.28%	2.12%	6.97%	2.88%	NASDAQ GM
ENERGY SELECT SECTOR SPDR	USD	76.38	0.47%	2.41%	3.69%	6.45%	NYSE Arca
PROSHARES ULTRA VIX ST FUTUR	USD	11.71	-6.39%	4.74%	-19.63%	14.69%	NYSE Arca
UNITED STATES OIL FUND LP	USD	13.25	-2.21%	-3.14%	-3.07%	10.32%	NYSE Arca
ISHARES MSCI BRAZIL ETF	USD	35.81	0.53%	-3.87%	-12.83%	-11.47%	NYSE Arca
SPDR S&P OIL & GAS EXP & PR	USD	42.15	-0.24%	3.11%	6.55%	13.58%	NYSE Arca
UTILITIES SELECT SECTOR SPDR	USD	50.21	-1.53%	-0.57%	-2.22%	-3.95%	NYSE Arca
ISHARES US REAL ESTATE ETF	USD	78.46	0.35%	1.74%	3.36%	-2.34%	NYSE Arca
SPDR S&P BIOTECH ETF	USD	96.65	2.09%	3.92%	10.52%	13.95%	NYSE Arca
ISHARES IBOXX INVESTMENT GRA	USD	114.91	-0.19%	-0.10%	0.68%	-4.10%	NYSE Arca
ISHARES JP MORGAN USD EMERGI	USD	108.00	-0.36%	-1.07%	-0.19%	-5.39%	NASDAQ GM
REAL ESTATE SELECT SECT SPDR	USD	31.71	0.41%	1.67%	2.39%	-3.17%	NYSE Arca
ISHARES CHINA LARGE-CAP ETF	USD	47.28	1.24%	0.34%	1.13%	2.40%	NYSE Arca
CONSUMER STAPLES SPDR	USD	49.66	0.00%	-0.44%	1.28%	-12.22%	NYSE Arca
VANECK VECTORS JUNIOR GOLD M	USD	32.80	0.21%	-0.27%	-0.82%	-3.90%	NYSE Arca
SPDR BBG BARC HIGH YIELD BND	USD	35.51	0.16%	-0.06%	-0.06%	-1.11%	NYSE Arca
VANGUARD REAL ESTATE ETF	USD	79.24	0.44%	1.94%	3.58%	-3.58%	NYSE Arca



Capital Market Laboratory Coodinator: Economist Bruno Bellido Anicama Support: Lith Fernandez, Maria Pia Quijano, Jairo Trujillo, Mario Villar e-mail: pulsobursatil@ulima.edu.pe facebook: www.facebook.com/pulsobursatil.ul Phone number : 4376767 Annexes: 35340 - 35310

The content of this document is just for informational purposes. The information and opinions expressed should not be consider as recommendations for future decisions. Under any circumstances, the Capital Market Laboratory of University of Lima will be responsible for the use of the

UNIVERSIDAD DE LIMA

Facultad de Ciencias Empresariales y Económicas

Carrera de Economía

Laboratorio de Mercado de Capitales

PULSO BURSÁTIL



LIMA

Stocks

Ticker	Currency	Price	1D*	5D*	30D*	YTD*	Frequency	Volume (US\$)	Beta	Dividend Yield (%)	Price Earning	Market Cap. (M US\$)	Economic Sector*	Index Weight
ALICORC1 PE**	S/.	11.63	0.26%	-1.44%	-2.68%	12.01%	100.00%	148,603	0.85	2.06	21.91	3,032.89	Industrial	3.53%
ATACOBC1 PE**	S/.	0.54	-1.82%	-1.82%	-3.57%	-20.59%	100.00%	1,650	1.68	0.00	-	155.88	Mining	1.02%
BACKUSI1 PE**	S/.	21.00	0.00%	2.44%	3.96%	17.28%	84.21%	20,067	0.38	4.85	5.14	8,429.35	Industrial	0.82%
BAP PE**	US\$	226.40	2.12%	1.00%	-1.35%	10.93%	100.00%	1,810,538	1.06	4.04	-	18,058.00	Diverse	5.82%
BVN PE**	US\$	15.62	1.96%	-0.57%	1.10%	10.83%	100.00%	12,486	1.31	0.37	-	4,305.41	Mining	5.88%
CASAGRC1 PE**	S/.	5.17	-0.39%	-2.45%	-4.26%	-16.48%	100.00%	2,359	0.83	7.81	13.81	133.06	Agricultural	1.31%
CONTINC1 PE**	S/.	4.55	2.02%	1.11%	0.22%	13.58%	100.00%	37,459	0.67	3.43	16.19	6,788.53	Finance	2.85%
CORAREI1 PE**	S/.	0.83	0.00%	-1.19%	-1.19%	18.57%	100.00%	10,646	1.19	5.17	7.12	338.74	Industrial	1.72%
CPACASC1 PE**	S/.	8.02	2.17%	-0.50%	-2.20%	-1.60%	100.00%	961,951	0.60	4.36	37.84	1,047.06	Industrial	2.38%
CVERDEC1 PE**	US\$	27.50	-1.43%	-1.75%	-2.14%	-5.55%	89.47%	55,976	1.15	2.08	38.95	9,626.54	Mining	5.25%
ENGEPEC1 PE**	S/.	1.87	0.00%	0.00%	8.59%	-2.60%	52.63%	2,408	0.83	4.08	12.00	1,653.02	Public Services	1.44%
ENDISPC1**	S/.	6.09	0.00%	4.10%	1.86%	11.44%	84.21%	1,861	0.75	3.54	11.34	1,188.20	Public Services	0.98%
FERREYC1 PE**	S/.	2.61	-1.88%	-1.14%	-0.76%	7.81%	100.00%	205,660	0.94	5.19	9.76	778.07	Diverse	4.90%
GRAMONC1 PE**	S/.	2.06	0.98%	-6.36%	-9.65%	10.16%	89.47%	451,194	0.53	0.00	-	415.45	Diverse	4.05%
IFS PE**	US\$	41.51	0.02%	0.75%	-1.87%	11.40%	94.74%	314,779	0.64	3.37	15.23	4,695.23	Diverse	7.22%
INRETC1 PE**	US\$	25.36	0.24%	4.36%	6.11%	20.76%	100.00%	8,726,800	1.00	0.00	43.41	2,607.19	Diverse	5.28%
LUSURC1 PE**	S/.	12.49	-0.08%	-0.08%	1.96%	4.68%	100.00%	4,962	0.42	5.04	13.00	1,858.30	Public Services	1.81%
MILPOC1 PE**	S/.	5.15	0.00%	-2.83%	-2.83%	11.96%	89.47%	43,085	1.28	16.64	8.01	2,081.05	Mining	1.56%
MINSURI1 PE**	S/.	1.67	-1.76%	-1.18%	-6.18%	-7.22%	84.21%	17,305	1.21	4.13	16.30	1,471.05	Mining	3.09%
PML PE**	US\$	0.24	0.00%	-6.75%	-11.32%	-26.56%	84.21%	8,662	1.66	0.00	-	61.73	Mining	2.12%
RELAPAC1 PE**	S/.	0.27	1.15%	-4.68%	-5.36%	-14.52%	100.00%	56,371	1.45	0.00	5.24	286.21	Industrial	2.12%
SCCO PE**	US\$	49.50	1.31%	-1.39%	-3.72%	5.36%	84.21%	19,800		2.00	22.87	38,264.91	Mining	2.14%
SIDERC1 PE**	S/.	0.78	2.63%	0.00%	14.71%	62.50%	100.00%	56,549	1.38	0.00	7.11	292.64	Industrial	1.43%
TV PE**	US\$	0.83	1.22%	3.75%	-9.78%	-30.83%	94.74%	4,950	1.62	0.00	-	689.43	Mining	2.93%
UNACEMC1 PE**	S/.	2.92	0.00%	0.69%	0.10%	-1.82%	89.47%	22,661	0.65	1.78	19.98	1,468.97	Industrial	3.00%
VOLCABC1 PE**	S/.	1.01	2.02%	-0.98%	-11.40%	-23.48%	100.00%	80.249	1.36	1.35	-	2.545.62	Mining	5.90%

Quantity of shares: 26	Up	13
Source: Bloomberg, Economática	Down	6
* Bloomberg Industry Classification System	Hold	7

^{**} PER is used in the stock market and original currency of the instrument *Legend: Variation 1D: 1 Day; 5D: 5 Days, 1M: 1 Month; YTD: Var.% 12/31/17 to date

Sectorial Indices

		Close	1D*	5D*	30D*	YTD*	Beta
A	Mining Index	355.25	1.17%	-0.92%	-3.14%	-0.06%	1.12
A	Consumer Index	1,033.74	0.19%	0.74%	0.84%	14.65%	0.52
A	Industrial Index	248.34	0.05%	-1.33%	-1.80%	5.25%	0.70
A	Banking and Financial Index	1,191.87	1.92%	1.04%	-1.17%	11.48%	1.32
A	Construction Index	275.14	1.08%	-1.34%	-2.26%	3.78%	0.51
▼	Services Index	417.28	-0.02%	1.95%	3.08%	0.17%	0.53
A	Juniors Index	35.17	1.47%	-6.56%	-5.84%	-19.76%	0.73
•	Electric Index	407.37	-0.02%	1.95%	3.07%	0.17%	0.53

^{*}Legend: Variation 1D: 1 Day; 5D: 5 Days, 1M: 1 Month; YTD: Var.% 12/31/17 to date





Capital Market Laboratory Coodinator: Economist Bruno Bellido Anicama Support: Lith Fernandez, Maria Pia Quijano, Jairo Trujillo, Mario Villar e-mail: pulsobursatil@ulima.edu.pe facebook: www.facebook.com/pulsobursatil.ul Phone number : 4376767 Annexes: 35340 - 35310

The content of this document is just for informational purposes. The information and opinions expressed should not be consider as recommendations for future decisions. Under any circumstances, the Capital Market Laboratory of University of Lima will be responsible for the use of the statements in this document.

Facultad de Ciencias Empresariales y Económicas

Carrera de Economia

Laboratorio de Mercado de Capitales

PULSO BURSÁTIL



SOVEREIGN RATING

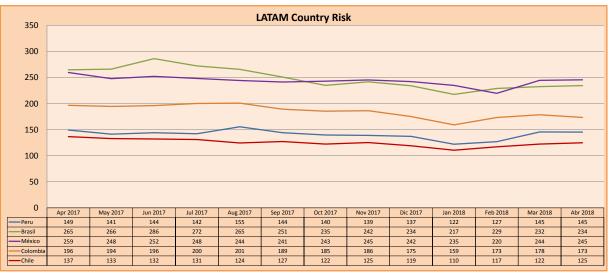
RISK RATINGS

Moody's	S&P	Fitch		
Aaa	AAA	AAA	Prime	
Aa1	AA+	AA+		
Aa2	AA	AA	High credit quality	
Aa3	AA-	AA-	TO STANDARD CONTRACTOR	
A1	A+	A+	Medium-high grade, with low credit	
A2	Α	Α	risk	
А3	A-	A-	TISK	
Baa1	BBB+	BBB+		
Baa2	BBB	BBB	Moderate Credit Risk	
Baa3	BBB-	BBB-		
Ba1	BB+	BB+	1. 1	
Ba2	BB	BB	It has speculative elements and it is	
Ba3	BB-	BB-	subject to substantial credit risk	
B1	B+	B+	10.5	
B2	В	В	It is considered speculative and it has	
В3	B-	B-	high credit risk	
Caa1	CCC+	Y		
Caa2	CCC		La reconstruction and the second	
Caa3	CCC-	ccc	Bad credit conditions and it is subje to high credit risk	
40.0	CC			
Ca	C			
		DDD		
C	D	DD	Very clouse to default or in default	
***	-	D		

Source: Bloomberg

Latin America Credit Rating						
Clasificadora de riesgo						
Country	Moody's Fitch S&P					
Peru	A3	BBB+	BBB+			
Mexico	А3	BBB+	BBB+			
Venezuela	С	С	SD			
Brazil	Ba2	BB-	BB-			
Colombia	Baa2	BBB	BBB-			
Chile	Aa3	Α	A+			
Argentine	B2	В	B+			
Panama	Baa2	BBB	BBB			

Source: Bloomberg



Source: Bloomberg

Capital Market Laboratory Coodinator: Economist Bruno Bellido Anicama Support: Lith Fernandez, Maria Pia Quijano, Jairo Trujillo, Mario Villar e-mail: pulsobursatil@ulima.edu.pe facebook: www.facebook.com/pulsobursatil.ul Phone number : 4376767 Annexes: 35340 - 35310

The content of this document is just for informational purposes. The information and opinions expressed should not be consider as recommendations for future decisions. Under any circumstances, the Capital Market Laboratory of University of Lima will be responsible for the use of the statements in this document.