UNIVERSIDAD DE LIMA

Facultad de Ciencias Empresariales y Económicas

Carrera de Economia

Laboratorio de Mercado de Capitales

PULSO BURSÁTIL



MILA

Main Indices	Close	1 D	5 D	1 M	YTD	Market Cap. (US\$ bill)
▼ IPSA (Chile)	5,035.00	-1.17%	-2.26%	-2.81%	-9.52%	160.87
▼ IGPA (Chile)	25,614.16	-1.02%	-2.09%	-2.61%	-8.46%	216.39
▼ IGBC (Colombia)	11,710.70	-1.20%	-3.08%	-5.22%	2.03%	95.80
▼ COLCAP (Colombia)	1,377.03	-0.39%	-2.03%	-3.02%	-9.03%	97.02
▼ S&P/BVL (Perú)*	19,202.25	-1.05%	-0.83%	0.63%	-3.87%	100.93
▲ S&P/BVL SEL (Perú)	357.17	0.12%	-0.63%	1.97%	-2.95%	76.51
▼ S&P/BVL LIMA 25	26,298.23	-0.91%	-2.08%	0.96%	-14.53%	82.76
▼ IPC (México)	41,357.65	-1.22%	-1.72%	-6.57%	-16.20%	251.67
▲ S&P MILA 40	628.65	0.30%	-1.01%	-0.89%	-13.77%	271.49

* Market Cap. Of the last price *Legend: Variation 1D: 1 day: 5D: 5 days, 1M: 1 Month: YTD: Var%12/31/17 to date



Currency	Price	1D*	5D*	30 D*	YTD*
▼ New Sol (PEN)	3.3684	-0.02%	-0.34%	-0.08%	4.03%
▲ Chilean Peso (CLP)	680.30	0.77%	1.73%	-0.66%	10.54%
▲ Colombian Peso (COP)	3,189.82	1.14%	-0.22%	0.33%	6.80%
▲ Mexican Peso (MXN)	20.30	0.20%	-0.32%	0.82%	3.26%



10/09/18=100

Fixed Income			Bid Yield	Ask Yield	
Instrument	Currency	Price	(%)	(%)	Duration
PERU 4.125 08/25/2027	USD	102.534	3.81	3.76	7.22
PERU 7.125 03/30/19	USD	102.008	0.69	0.15	0.30
PERU 7.35 07/21/25	USD	121.181	3.74	3.68	5.27
PERU 8.75 11/21/33	USD	145.468	4.54	4.52	9.51
PERU 6.55 03/14/37	USD	124.637	4.56	4.54	10.99
PERU 5.625 11/18/2050	USD	115.178	4.71	4.69	15.94
CHILE 2.25 10/30/22	USD	96.223	3.34	3.25	3.67
CHILE 3.875 08/05/20	USD	101.264	3.17	2.99	1.57
CHILE 3.625 10/30/2042	USD	90.636	4.27	4.24	15.49
COLOM 11.75 02/25/20	USD	109.804	3.50	3.21	1.11
COLOM 11.85 03/09/28	USD	153.23	4.72	4.65	6.28
COLOM 10.375 01/28/33	USD	150.948	5.23	5.23	8.44
COLOM 7.375 09/18/37	USD	121.877	5.51	5.48	10.84
COLOM 6.125 01/18/41	USD	109.131	5.43	5.40	12.27
MEX 4 10/02/23	USD	99.063	4.24	4.19	4.29
MEYE EE 04/4E	Heb	100.26	E E 1 E	E E16	12.52



Source: Bloomberg

argest gains	Exchange	Amt.	Price	▲%
CRETEXI1	Lima	PEN	0.55	22.22
JNITEXI1	Lima	PEN	0.28	3.70
IUTRESA	Colomb.	COP	23640.00	2.34
SIDERC1	Lima	PEN	0.57	1.79

Per Turnover	Exchange	Amount (US\$)
RIPLEY	Santia.	50,970,689
ANDINA-B	Santia.	14,020,900
COPEC	Santia.	11,673,569
SQM-B	Santia.	7,873,484
DOANTANDED	Contin	7 000 110

Largest losses	Exchange	Amt.	Price	▼%
PML	Lima	USD	0.17	-5.56
BANMEDICA	Santia.	CLP	2000.00	-4.76
CONCONCRET	Colomb.	COP	307.00	-3.76
VALSIMESA	Colomb.	COP	4340.00	-3.56

Per Volume	Exchange	Volume
BSANTANDER	Santia.	92,884,673
RIPLEY	Santia.	60,828,089
CHILE	Santia.	40,155,682
VAPORES	Santia.	25,623,744
ORO BLANCO	Santia.	7.501.204

MILA

Peru: The General Index of the BVL of Peru ended today's session with a negative result of -1.05%. The index maintains an accumulated annual negative trend of -3.87% in local currency, while the adjusted yield in dollars amounts to -7.59%. Then, the S & P / BVL Peru SEL obtained a negative yield of -0.88%, while the S & P / BVL LIMA 25 decreased by -0.91%. The spot PEN reached S / 3.3643. Highlight: Peruvian currency rises marginally by offer of dollars of companies to pay obligations.

Lima, december 10, 2018

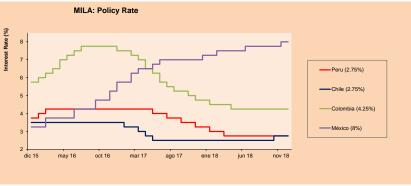
Chile: The IPSA index ended the day with a negative return of -1.17%. The sectors of the index with the most negative results were Energy (-1.95%) and Non-Basic Consumption Products (-1.86%). On the other hand, the securities with the lowest results were Empresas CMPC SA (-2.66%) and AES Gener SA (-2.62%). Highlight: The Chilean government confirmed that it would sign the United Nations Global Migration Pact, fulfilling the promise of President Sebastián Piñera to end illegal immigration.

Colombia: The COLCAP index closed the session with a negative result of -0.39%. The sectors with the highest yields were Industrial (-7.18%) and Energy (-2.51%). In addition, the stocks with the lowest yields were Avianca Holdings SA (-3.95%) and Conconcreto SA (-1.84%). Highlight: The Colombian currency fell, in line with EM peers, driven by the drop in oil.

Mexico: Mexico's IPC index closed today's session with a negative yield of -1.23%. The sectors of the index that generated the most negative results were Material (-2.22%) and Finance (-2.01%). Finally, the stocks with the lowest yields were Becle SAB de CV (-5.19%) and Cemex SAB de CV (-4.91%). Highlight: Mexico plans to start awarding the construction of its seventh refinery in March 2019, as mentioned by President Andrés Manuel López.



	Source: Bloomberg							
	ETFs	Curr.	Close	1D	5D	30 D	YTD	Exchange
▼	iShares MSCI All Peru Caped Index Fund	USD	35.2512	-0.87%	-1.73%	-0.28%	-13.98%	NYSE Arca
▼.	iShares MSCI Chile Capped	USD	42.34	-1.17%	-3.49%	-1.69%	-18.83%	Cboe BZX
₹	Global X MSCI Colombia	USD	12.03	-2.20%	-3.46%	-5.42%	-16.67%	NYSE Arca
▼	iShares MSCI Mexico Capped	USD	40.17	-1.06%	-0.99%	-6.01%	-18.50%	NYSE Arca
▼	iShares MSCI Emerging Markets	USD	39.46	-1.05%	-5.85%	-0.85%	-16.26%	NYSE Arca
▼.	Vanguard FTSE Emerging Markets	USD	38.17	-1.17%	-5.71%	-0.73%	-16.86%	NYSE Arca
▼.	iShares Core MSCI Emerging Markets	USD	47.67	-1.00%	-5.72%	-0.75%	-16.22%	NYSE Arca
▼	iShares JP Morgan Emerging Markets Bonds	USD	56.17	-0.65%	-2.89%	0.93%	-7.55%	Cboe BZX
▼	Morgan Stanley Emerging Markets Domestic	USD	6.39	-0.31%	-1.84%	0.16%	-17.01%	New York



Source: Bloomberg

Capital Market Laboratory Coodinator: Economist Bruno Bellido Anicama Support: Lith Fernandez, Samuel Machacuay, Maria Pia Quijano, Jorge Retamozo e-mail: pulsobursatil@ulima.edu.pe facebook; www.facebook.com/pulsobursatil.ul Phone number : 4376767 Annexes: 35340 - 35310

The content of this document is just for informational purposes. The information and opinions expressed should not be consider as recommendations for future decisions. Under any circumstances, the Capital Market Laboratory of University of Lima will be responsible for the use of the statements in this document.

universidad de lima

Facultad de Ciencias Empresariales y Económicas

Carrera de Economia

Laboratorio de Mercado de Capitales

PULSO BURSÁTIL



WORLD

	Main Indices	Close	1 D*	5 D*	1 M*	YTD*	(US\$ Mill.)				
\blacktriangle	Dow Jones (USA)	24,423.26	0.14%	-4.37%	-6.03%	-1.20%	6,784,624				
\blacktriangle	Standard & Poor's 500 (USA)	2,637.72	0.18%	-4.44%	-5.15%	-1.34%	22,976,853				
A	NASDAQ Composite (USA)	7,020.52	0.74%	-4.23%	-5.22%	1.70%	10,888,214				
▼	Stoxx EUROPE 600 (Europe)	338.99	-1.87%	-6.14%	-7.31%	-12.90%	8,232,864				
▼	DAX (Germany)	10,622.07	-1.54%	-7.36%	-7.87%	-17.77%	911,449				
▼	FTSE 100 (United Kingdom)	6,721.54	-0.83%	-4.83%	-5.40%	-12.57%	1,481,823				
▼	CAC 40 (France)	4,742.38	-1.47%	-6.17%	-7.14%	-10.73%	1,274,182				
▼	IBEX 35 (Spain)	8,660.00	-1.76%	-5.66%	-5.20%	-13.78%	485,417				
A	MSCI AC Asia Pacific Index	151.16	0.20%	-3.47%	-0.72%	-13.03%	16,665,038				
▼	HANG SENG (Hong kong)	25,752.38	-1.19%	-5.26%	0.59%	-13.93%	2,442,957				
▼	SHANGHAI SE Comp. (China)	2,584.58	-0.82%	-2.64%	-0.55%	-21.85%	4,041,607				
▼	NIKKEI 225 (Japon)	21,219.50	-2.12%	-6.00%	-4.63%	-6.79%	3,163,047				
▼	BOVESPA (Brazil)	85,914.71	-2.50%	-4.35%	0.32%	12.45%	674,193				
▼	MERVAL (Argentine)	30,753.54	-2.53%	-3.56%	2.81%	2.29%	92,534				
	*Legend: Variation 1D: 1 Day; 5D: 5 Days, 1M: 1 Month; YTD: Var.% 12/31/17 to date										



Source: Bloomberg

	Currency	Price	1 D*	5 D*	1 M*	YTD*
▼	Euro	1.1353	-0.23%	-0.01%	0.15%	-5.43%
A	Yen	113.3400	0.58%	-0.28%	-0.43%	0.58%
•	Sterling Pound	1.2563	-1.28%	-1.27%	-3.15%	-7.03%
A	Yuan	6.9117	0.54%	0.42%	-0.65%	6.22%
-	Hong Kong Dollar	7.8160	0.00%	0.01%	-0.21%	0.03%
A	Brazilean Real	3.9229	0.38%	2.03%	5.16%	18.57%
	Argentine Peso	37.6846	0.80%	3.19%	6.43%	102.35%

*Legend: Variation 1D: 1 Day; 5D: 5 Days, 1M: 1 Month; YTD: Var.% 12/31/17 to date



Base: 10/09/18=100

Commodities	Close	1 D*	5 D*	1 M*	YTD*
▼ Oro (US\$ Oz. T) (LME)	1,244.58	-0.30%	1.13%	2.87%	-4.49%
▼ Plata (US\$ Oz. T) (LME)	14.53	-0.57%	1.01%	2.66%	-14.22%
- Cobre (US\$ TM) (LME)	6,149.00	0.00%	-2.59%	1.16%	-14.68%
 Zinc (US\$ TM) (LME) 	2,681.00	0.00%	-0.43%	3.67%	-19.67%
▼ Petroleo WTI (US\$ Barril) (NYM)	50.82	-3.40%	-4.02%	-15.81%	-12.00%
 Estaño (US\$ TM) (LME) 	19,016.00	0.00%	0.77%	-0.90%	-5.37%
- Plomo (US\$ TM) (LME)	1,982.75	0.00%	1.52%	1.34%	-20.20%
 Molibdeno (US\$ TM) (LME) 	24,888.00	0.00%	0.02%	0.00%	59.15%
▼ Azúcar #11 (US\$ Libra) (NYB-ICE)	12.72	-1.17%	-1.47%	-0.08%	-18.93%
▼ Cacao (US\$ TM) (NYB-ICE)	2,206.00	-0.85%	0.14%	-3.54%	12.21%
▲ Café Arábica (US\$ TM) (NYB-ICE)	105.15	1.01%	-2.46%	-10.51%	-24.89%



Base: 10/09/18=100

Equity

-quity									
Alemania (Accio	nes del DA	X Index)							
Largest gains	Curr.	Price	▲ %	Exchange	Largest losses	Curr.	Price	▼%	Exchange
VNA GY	EUR	42.58	1.19	Xetra	BAYN GY	EUR	60.8	-4.15	Xetra
LIN GY	EUR	136.3	0.07	Xetra	1COV GY	EUR	43.35	-4.14	Xetra
SAP GY	EUR	88.46	-0.24	Xetra	BAS GY	EUR	58.4	-3.77	Xetra
MRK GY	EUR	95.6	-0.31	Xetra	HEI GY	EUR	53.46	-3.68	Xetra
		V EUD ODE 44							
Europe (Stocks 1									
Largest gains	Curr.	Price	▲ %	Exchange	Largest losses	Curr.	Price	▼%	Exchange
GEN DC	DKK	1025	2.73	Copenhagen	INDV LN	GBp	76.54	-8.27	Londres
FRE GY	EUR	39.88	2.28	Xetra	POM FP	EUR	18.715	-8.26	EN Paris
GSK LN	GBp	1469.6	2.24	Londres	AMS SE	CHF	21.14	-7.44	SIX Swiss Ex
CN DC	DKK	250.6	2.20	Cononhagon	LUDE SS	SEK	228 7	-7.03	Stockholm

Global Overview:

United States:

The US market closed higher amid worries about global growth, the trade war between the US and China, and uncertainty about the UK's exit from the EU. Nasdaq obtained the biggest advance (+0.74%), while the DII and SPK increased +0.14% and +0.17%, respectively. Among the main news, job offers recovered in October, increasing by 19,000 which raised the employment rate to 4.5%, in addition, the hiring rate increased to 3.9%, thowever, the Job Openings and Labor Tumore Survey (JOITS) survey emphasized the tightening of labor market conditions, which will prompt the Fed to raise interest rates. On the other hand, Goldman Sachs indicates that financial conditions are becoming stricter, and if it is maintained, GDP growth could fall by up to one percentage point in 2019. Finally, Google (+0.41%) amonged (+0.41%) amonged (+0.41%) amonged (+0.41%) amonged (+0.41%) amonged (+0.41%) amonged that it would close its Google-service after finding a software flaw for the second time, which allowed the associated applications to access users' private data. However, the company mentioned under a publication that it found no evidence about access to data such as name and email; in the midst of the testimony of the Chief Executive, Sundar Pichai, before the Judicial Committee of the House of Representatives of Congress about Google's data collection practices.

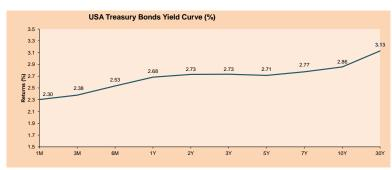
Europe:

European markets lost ground today after investors took positions influenced by the uncertainty surrounding Brexit and concerns about the economic growth of France, a vital country for the region, which is involved in major labor disputes. Today the Court of Justice of the European Union (CIEU) presented its verdict, in which it states that the United Kingdom can unilaterally and officially cancel Brexit, this means that it does not require reaching a prior agreement with the other 27 member states of the European Union before aborting the process. Theresa May, the Prime Minister of the United Kingdom, announced that the vote on part of her exit plan would be delayed. In other news, Germany's Federal Statistical Office (Destatis) revealed the narrowing of its trade surplus with the rest of the world's economy. On Gallic lands, protests that spread across the country were identified as causing the decline of industrial production. This would mean a cut in the originally estimated growth projection, as reported by the Bank of France.

Asia:

On Monday, the Asian market ended the session with negative results in response to the sharp decline in the US market on Friday. Additionally, the publication of discouraging macroeconomic data in China increased the distrust of investors, who were hurt by the slowdown in Chinese exports. In October, the figure had grown by 15.6% with respect to the previous year, while in November the number was only 5.4%, however, imports also fell, both factors as a result of the reduction in international demand, obtaining a substantial increase in the trade surplus. The result was an extended decline in the indices on the region, with the Stapker of the property of the surplus of the Stapker of the

ETFs	Curr.	Close	1D	5D	30 D	YTD	Exchange
SPDR S&P 500 ETF TRUST	USD	264.07	0.19%	-5.45%	-4.93%	-1.05%	NYSE Arca
ISHARES MSCI EMERGING MARKET	USD	39.46	-1.05%	-5.85%	-0.85%	-16.26%	NYSE Arca
ISHARES IBOXX HIGH YLD CORP	USD	82.89	0.07%	-1.09%	-1.74%	-5.01%	NYSE Arca
FINANCIAL SELECT SECTOR SPDR	USD	24.76	-1.39%	-8.77%	-8.70%	-11.29%	NYSE Arca
VANECK VECTORS GOLD MINERS E	USD	20.13	-0.35%	3.55%	5.72%	-13.38%	NYSE Arca
ISHARES RUSSELL 2000 ETF	USD	143.60	-0.29%	-6.80%	-6.80%	-5.81%	NYSE Arca
SPDR GOLD SHARES	USD	117.68	-0.35%	1.09%	2.80%	-4.83%	NYSE Arca
ISHARES 20+ YEAR TREASURY BO	USD	118.90	0.41%	2.61%	4.90%	-6.27%	NASDAQ GM
INVESCO QQQ TRUST SERIES 1	USD	163.07	1.05%	-5.37%	-4.93%	4.69%	NASDAQ GM
ISHARES NASDAQ BIOTECHNOLOGY	USD	103.82	0.17%	-5.92%	-3.63%	-2.76%	NASDAQ GM
ENERGY SELECT SECTOR SPDR	USD	63.07	-1.56%	-6.67%	-7.93%	-12.72%	NYSE Arca
PROSHARES ULTRA VIX ST FUTUR	USD	65.16	-0.31%	36.32%	30.35%	27.64%	NYSE Arca
UNITED STATES OIL FUND LP	USD	10.75	-3.24%	-4.61%	-15.35%	-10.49%	NYSE Arca
ISHARES MSCI BRAZIL ETF	USD	37.63	-2.66%	-5.90%	-4.64%	-6.97%	NYSE Arca
SPDR S&P OIL & GAS EXP & PR UTILITIES SELECT SECTOR SPDR	USD	30.52	-3.23%	-9.89%	-16.13%	-17.91%	NYSE Arca NYSE Arca
		56.57	0.19%	0.75%	3.10%	7.38%	
ISHARES US REAL ESTATE ETF	USD	81.29	-0.56%	-1.06%	1.17%	0.35%	NYSE Arca
SPDR S&P BIOTECH ETF	USD	79.13	1.20%	-6.50%	-2.04%	-6.76%	NYSE Arca
ISHARES IBOXX INVESTMENT GRA	USD	112.23	0.30%	0.64%	0.04%	-7.68%	NYSE Arca
ISHARES JP MORGAN USD EMERGI	USD	104.07	0.00%	0.11%	-0.52%	-10.36%	NASDAQ GM
REAL ESTATE SELECT SECT SPDR	USD	33.83	-0.38%	-0.53%	2.14%	2.70%	NYSE Arca
ISHARES CHINA LARGE-CAP ETF	USD	40.42	-0.39%	-5.23%	1.33%	-12.45%	NYSE Arca
CONSUMER STAPLES SPDR	USD	54.72	0.00%	-2.82%	-3.70%	-3.81%	NYSE Arca
VANECK VECTORS JUNIOR GOLD M	USD	27.76	-1.00%	2.55%	2.32%	-18.66%	NYSE Arca
SPDR BBG BARC HIGH YIELD BND	USD	34.42	-0.09%	-1.12%	-2.05%	-6.26%	NYSE Arca
VANGUARD REAL ESTATE ETF	USD	81.59	-0.65%	-1.01%	1.23%	-1.68%	NYSE Arca



Source: Bloomberg

Capital Market Laboratory Coodinator: Economist Bruno Bellido Anicama Support: Lith Fernandez, Samuel Machacuay, Maria Pia Quijano, Jorge Retamozo e-mail: pulsobursatil@ulima.edu.pe facebook: www.facebook.com/pulsobursatil.ul Phone number: 4376676 Annesse: 35340 - 35310

UNIVERSIDAD DE LIMA

Facultad de Ciencias Empresariales y Económicas

Laboratorio de Mercado de Capitales

PULSO BURSÁTIL



LIMA

Stocks

Ticker	Currency	Price	1D*	5D*	30D*	YTD*	Frequency	Volume (US\$)	Beta	Dividend Yield (%)	Price Earning	Market Cap. (M US\$)	Economic Sector*	Index Weight
ALICORC1 PE**	S/.	10.13	-0.20%	-1.17%	1.60%	-4.43%	100.00%	1,128,511	0.64	2.37	17.62	2.570.03	Industrial	3.53%
ATACOBC1 PE**	S/.	0.34	-1.18%	-5.63%	-15.62%	-50.74%	100.00%	15.695	1.49	0.00	- 17.02	165.88	Mining	1.02%
BACKUSI1 PE**	S/.	22.00	0.00%	0.00%	6.23%	19.50%	70.00%	2.495	0.44	0.00	8.96	8.291.11	Industrial	0.82%
BAP PE**	US\$	216.10	-2.78%	-3.53%	-3.01%	3.89%	95.00%	738.651	1.08	1.99		-, -	Diverse	5.82%
BVN PE**	US\$	15.14	0.33%	7.76%	9.31%	7.22%	95.00%	101.667	1.56	0.57	-	17,236.45 3,852.61	Mining	5.82%
								. ,			-		9	
CASAGRC1 PE**	S/.	4.00	0.00%	-1.96%	2.56%	-35.38%	100.00%	3,413	0.97	0.47	173.80	100.03	Agricultural	1.31%
CONTINC1 PE**	S/.	3.91	-1.01%	0.26%	2.89%	3.58%	95.00%	27,610	0.54	3.63	15.15	6,231.81	Finance	2.85%
CORAREI1 PE**	S/.	0.69	-1.43%	-4.17%	4.55%	-4.17%	100.00%	5,326	1.15	7.61	4.20	298.41	Industrial	1.72%
CPACASC1 PE**	S/.	6.45	-0.77%	-1.53%	-3.01%	-20.86%	100.00%	34,592	0.77	5.85	30.43	817.94	Industrial	2.38%
CVERDEC1 PE**	US\$	21.26	-3.36%	-1.57%	-1.12%	-28.42%	90.00%	38,828	1.04	2.69	19.13	7,442.19	Mining	5.25%
ENGEPEC1 PE**	S/.	2.05	-0.49%	4.59%	4.06%	3.54%	55.00%	15,219	0.74	8.50	9.23	1,727.66	Public Services	1.44%
ENDISPC1**	S/.	5.38	0.00%	0.00%	-0.19%	-4.61%	55.00%	146,942	0.79	0.00	10.10	1,019.91	Public Services	0.98%
FERREYC1 PE**	S/.	2.32	0.43%	-1.69%	-1.69%	-9.02%	100.00%	129,745	0.98	5.84	10.03	672.01	Diverse	4.90%
GRAMONC1 PE**	S/.	2.05	0.00%	-5.09%	-2.38%	9.63%	90.00%	2,489	0.79	0.00	-	401.71	Diverse	4.05%
IFS PE**	US\$	41.40	0.00%	0.98%	8.66%	7.53%	95.00%	315,427	0.58	3.38	14.17	4,682.79	Diverse	7.22%
INRETC1 PE**	US\$	29.00	-0.34%	-0.68%	10.86%	38.10%	100.00%	214,109	1.00	0.00	52.87	2,981.41	Diverse	5.28%
LUSURC1 PE**	S/.	10.50	0.00%	0.00%	-2.78%	-12.86%	90.00%	33,095	0.51	6.57	10.26	1,517.93	Public Services	1.81%
MINSURI1 PE**	S/.	1.36	0.00%	-4.90%	0.00%	-24.44%	80.00%	3,210	1.34	0.00	0.76	1,164.02	Mining	3.09%
PML PE**	US\$	0.17	-5.56%	-5.56%	-2.86%	-46.88%	75.00%	19,410	1.59	0.00	-	44.85	Mining	2.12%
RELAPAC1 PE**	S/.	0.13	-1.54%	-5.19%	2.40%	-58.71%	100.00%	19,982	1.04	0.00	417.75	134.33	Industrial	2.12%
SCCO PE**	US\$	32.35	-1.07%	-3.58%	-14.87%	-31.98%	80.00%	78,584		4.33	14.28	25,007.99	Mining	2.14%
SIDERC1 PE**	S/.	0.57	1.79%	0.00%	1.79%	18.75%	80.00%	5,271	1.47	0.00	6.20	207.79	Industrial	1.43%
TV PE**	US\$	0.33	-3.55%	-10.68%	-4.12%	-72.83%	100.00%	77,055	1.70	0.00	-	270.97	Mining	2.93%
UNACEMC1 PE**	S/.	2.65	-1.85%	0.00%	20.45%	-11.67%	95.00%	649,452	0.70	1.96	23.87	1,295.34	Industrial	3.00%
VOLCABC1 PE**	S/.	0.72	-1.37%	-5.26%	-2.70%	-45.45%	100.00%	123,225	1.75	1.90	_	2,219.46	Mining	5.90%

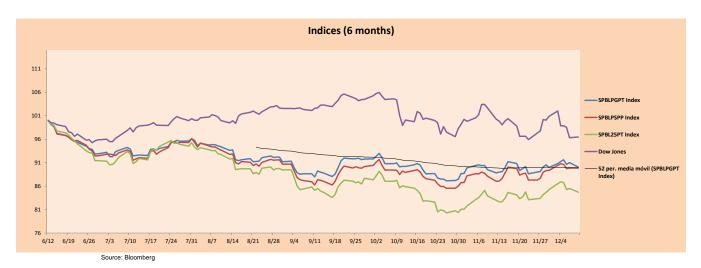
Up	3
Down	15
Hold	7
	Down

[&]quot; PER is used in the stock market and original currency of the instrument
*Legend: Variation 1D: 1 Day; 5D: 5 Days, 1M: 1 Month; YTD: Var.% 12/31/17 to date

		Close	1D*	5D*	30D*	YTD*	Beta
_							
•	Mining Index	283.21	-0.68%	0.33%	-2.71%	-20.33%	1.76
▼	Consumer Index	1,031.68	-0.22%	-0.72%	5.56%	14.42%	0.35
•	Industrial Index	221.96	-0.40%	-1.91%	2.14%	-5.93%	0.84
•	Banking and Financial Index	1,175.86	-2.36%	-2.81%	-1.57%	9.98%	1.00
▼	Construction Index	248.85	-0.79%	-2.00%	4.20%	-6.14%	0.78
▼	Services Index	398.80	-0.12%	1.11%	-0.51%	-4.27%	0.12
▼	Juniors Index	28.34	-2.81%	-4.19%	-0.84%	-35.34%	0.97
•	Electric Index	389.33	-0.12%	1.11%	-0.51%	-4.27%	0.12

^{*}Legend: Variation 1D: 1 Day; 5D: 5 Days, 1M: 1 Month; YTD: Var.% 12/31/17 to date





Capital Market Laboratory Coodinator: Economist Bruno Bellido Anicama Support: Lith Fernandez, Samuel Machacuay, Maria Pia Quijano, Jorge Retamozo e-mail: pulsobursatil@ulima.edu.pe facebook: www.facebook.com/pulsobursatil.ul Phone number : 4376767 Annexes: 35340 - 35310

The content of this document is just for informational purposes. The information and opinions expressed should not be consider as recommendations for future decisions. Under any circumstances, the Capital Market Laboratory of University of Lima will be responsible for the use of the statements in this document.

UNIVERSIDAD DE LIMA

Facultad de Ciencias Empresariales y Económicas Carrera de Economia

Laboratorio de Mercado de Capitales

PULSO BURSÁTIL



SOVEREIGN RATING

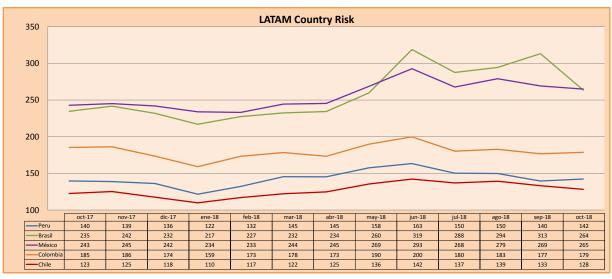
DICK	DAT	DIAL
	KAI	

Moody's	S&P	Fitch					
Aaa	AAA	AAA	Prime				
Aa1	AA+	AA+					
Aa2	AA	AA	High credit quality				
Aa3	AA-	AA-					
A1	A+	A+	Bandium high goods wish law andis				
A2	Α	Α	Medium-high grade, with low credit risk				
А3	A-	A-	TISK				
Baa1	BBB+	BBB+	The second secon				
Baa2	BBB	BBB	Moderate Credit Risk				
Baa3	BBB-	BBB-					
Ba1	BB+	BB+	In her energiative elements and in its				
Ba2	BB	BB	It has speculative elements and it is				
Ba3	BB-	BB-	subject to substantial credit risk				
B1	B+	B+	It is considered speculative and it has				
B2	В	В	high credit risk				
B3	B-	B-	mgn credit risk				
Caa1	CCC+	T.					
Caa2	CCC		Bad credit conditions and it is subject				
Caa3	CCC-	CCC	to high credit risk				
Ca	CC		to mgn credit risk				
	C						
		DDD					
C	D	DD	Very clouse to default or in default				
		D					

Source: Bloomberg

Latin America Credit Rating								
Clasificadora de riesgo								
Country	Moody's Fitch S&P							
Peru	A3	BBB+	BBB+					
Mexico	Invalid Se	nvalid Se	A Invalid Sec					
Venezuela	С	С	SD					
Brazil	Ba2	BB-	BB-					
Colombia	Baa2	BBB	BBB-					
Chile	A1	Α	A+					
Argentine	B2	В	В					
Panama	Baa2	BBB	BBB					

Source: Bloomberg



Source: Bloomberg

Capital Market Laboratory Coodinator: Economist Bruno Bellido Anicama Support: Lith Fernandez, Samuel Machacuay, Maria Pia Quijano, Jorge Retamozo e-mail: pulsobursatil@ulima.edu.pe facebook: www.facebook.com/pulsobursatil.ul Phone number : 4376767 Annexes: 35340 - 35310

The content of this document is just for informational purposes. The information and opinions expressed should not be consider as recommendations for future decisions. Under any circumstances, the Capital Market Laboratory of University of Lima will be responsible for the use of the statements in this document.