UNIVERSIDAD DE LIMA

Facultad de Ciencias Empresariales y Económicas

Carrera de Economía

Laboratorio de Mercado de Capitales

PULSO BURSÁTIL



Price 7310.00

7190.80

140.00

CLP


CLP

-3.41 -2.78 -2.50

MILA

Main Indices	Close	1 D	5 D	1 M	YTD	Market Cap. (US\$ bill)
IPSA (Chile)	4,757.44	0.94%	3.21%	-2.62%	-6.82%	134.73
IGPA (Chile)	24,051.01	0.69%	2.67%	-3.23%	-7.32%	171.83
IGBC (Colombia)	12,686.37	0.36%	1.97%	1.05%	13.84%	96.34
COLCAP (Colombia)	1,565.89	0.28%	1.90%	1.46%	18.10%	91.77
S&P/BVL (Perú)*	19,242.27	-0.12%	1.09%	-2.30%	-0.56%	98.80
S&P/BVL SEL (Perú)	502.78	-0.13%	1.16%	-2.31%	-1.87%	71.96
S&P/BVL LIMA 25	24,208.15	0.54%	1.57%	-2.69%	-8.68%	80.69
IPC (México)	42,324.47	1.19%	3.38%	5.87%	1.64%	264.55
S&P MILA 40	580.19	-0.80%	2.04%	-3.56%	-4.67%	239.36

* Market Cap. Of the last price *Legend: Variation 1D: 1 day; 5D: 5 days, 1M: 1 Month; YTD: Var%12/31/18 to date

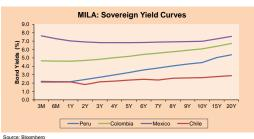


	Currency	Price	1D*	5D*	30 D*	YTD*
₹	New Sol (PEN)	3.3793	-0.74%	-0.65%	-0.22%	0.31%
₹	Chilean Peso (CLP)	723.59	-0.30%	0.16%	0.40%	4.32%
₹	Colombian Peso (COP)	3,397.70	-1.32%	-2.28%	-1.70%	4.55%
₹	Mexican Peso (MXN)	19.72	-1.27%	-1.94%	0.53%	0.36%
	*Legend: Variation 1D: 1 day; 5D:	5 days, 1M: 1 Mont	th; YTD: Var9	612/31/18 to da	te	



05/06/19=100 Source: Bloomberg

Fixed Income			Bid Yield	Ask Yield	
Instrument	Currency	Price	(%)	(%)	Duration
PERU 4.125 08/25/2027	USD	115.126	2.07	2.04	6.89
PERU 7.35 07/21/25	USD	129.454	2.02	2.00	4.93
PERU 8.75 11/21/33	USD	172.181	2.64	2.61	9.60
PERU 6.55 03/14/37	USD	152.99	2.74	2.71	11.29
PERU 5.625 11/18/2050	USD	154.49	2.95	2.93	17.89
CHILE 2.25 10/30/22	USD	101.206	1.89	1.82	3.00
CHILE 3.875 08/05/20	USD	101.703	2.10	1.87	0.90
CHILE 3.625 10/30/2042	USD	116.818	2.66	2.64	16.29
COLOM 11.75 02/25/20	USD	104.51	2.33	1.76	0.47
COLOM 11.85 03/09/28	USD	163.971	3.24	3.17	5.95
COLOM 10.375 01/28/33	USD	155.201	4.82	4.69	8.63
COLOM 7.375 09/18/37	USD	147.024	3.78	3.74	11.23
COLOM 6.125 01/18/41	USD	134.664	3.77	3.73	13.27
MEX 4 10/02/23	USD	106.233	2.40	2.37	3.70
MEX5.55 01/45	USD	124.151	4.036	4.008	14.85



Lima, Sep 4, 2019

Per Turnover		Exchange	Amount	(US\$)	Per Volume	
VOLCABC1	Lima	PEN	0.46	5.75	CPACASI1	L
TEF	Lima	USD	7.00	7.36	SANTA RITA	S
PODERC1	Lima	PEN	10.20	8.28	ANTARCHILE	5
COLOSO	Santia.	CLP	38.00	90.00	PROMIGAS	C
Largest gains	Exchange	Amt.	Price	▲ %	Largest losses	E
Equity						

Per Turnover	Exchange	Amount (US\$)	Per Volume
PFBCOLOM	Colomb.	12,919,275	CHILE
CHILE	Santia.	11,168,127	VAPORES
ECOPETROL	Colomb.	6,580,187	BSANTANDER
CMPC	Santia.	4,694,173	ORO BLANCO
AGUAS-A	Santia.	4,071,303	SCHWAGER

CMPC AGU/ MILA

Peru: The General Index of the BVL ended today's session with a positive result of -0.12%. The index maintains an annual accumulated negative trend of -0.56% in local currency, while the adjusted yield in dollars amounts to -1.65%. Then, the S&P / BVL Peru SEL decreased by -0.13% while the S&P / BVL LIMA 25 decreased by -0.54 %%. The PEN spot reached S / 3.3780. Headline: Mining Law: Government proposal will include advance of fee and territorial development plans.

Chile: The IPSA index ended the day with a positive return of + 0.94%. The sectors with the best results were Energy (+2.33%) and Materials (+2.17%). On the other hand, the best performing securities were Compañía Sud Americana de Vapo (+3.91%) and Empresas CMPC SA (+3.07%). Headline: Piñera on growth cuts: "I intend that reality surpasses the Central Bank"

Colombia: The COLCAP index had a positive result of +0.28% today. The sectors with the highest results were Energy (+1.06%) and Public Services (+0.89%). On the other hand, the values with the highest results were Interconexion Electica SA ESP (+2.12%) and Cemex Latam Holdings SA (+1.58%). Headline: New record in the dollar that threatens to go up to \$3,500. Headline: Colombia qualifies as a "Interact" military exercise of Venezueale at the border.

Mexico: The MEXBOL index closed the session with a positive result of +1.19%. The sectors with the highest yields were Products of first necessity (+ 1.81%) and Materials (+ 1.6%). Likewise, the actions with the best performance were Grupo Bimbo SAB de CV (+ 6.87%) and Cemex SAB de CV (+ 4.38%). Headline: Weak economy and state Pemex would lower Moody's rating to Mexico.



	Base:	08/03/19=100							
	Source: Bloomberg								
	ETFs		Curr.	Close	1D	5D	30 D	YTD	Exchange
A	iShares MSCI AI	Peru Caped Index Fund	USD	34.15	1.01%	2.03%	0.06%	-2.01%	NYSE Arca
A	iShares MSCI Ch	nile Capped	USD	35.32	0.60%	2.56%	-1.97%	-13.07%	Cboe BZX
A	Global X MSCI C	Colombia	USD	12.605	2.40%	3.84%	4.00%	15.09%	NYSE Arca
A	iShares MSCI Me	exico Capped	USD	41.86	2.20%	5.18%	6.89%	3.71%	NYSE Arca
A	iShares MSCI Er	nerging Markets	USD	40.61	1.68%	2.97%	3.99%	4.76%	NYSE Arca
A	Vanguard FTSE	Emerging Markets	USD	40.85	1.64%	2.92%	4.26%	8.17%	NYSE Arca
A	iShares Core MS	CI Emerging Markets	USD	48.81	1.73%	3.00%	3.98%	4.56%	NYSE Arca
A	iShares JP Morg	an Emerging Markets Bonds	USD	57.11	0.97%	1.82%	3.42%	3.34%	Cboe BZX
A	Morgan Stanley	Emerging Markets Domestic	USD	6.63	2.00%	0.45%	-1.78%	14.31%	New York



Source: Bloomberg

Capital Market Laboratory Coodinator: Economist Bruno Bellido Anicama Collaboration: Juan Carlos Figueroa, Alonso Butters, Jeanpiere León y Manuel Muñoz Najar e-mail: pulsobursatil@ulima.edu.pe facebook: www.facebook.com/pulsobursatil.ul Phone number : 4376767 Annex: 35340

The content of this document is just for informational purposes. The information and opinions expressed should not be consider as recommendations for future decisions. Under any circumstances, the Capital Market Laboratory of University of Lima will be responsible for the use of the statements in this document.

UNIVERSIDAD DE LIMA

Facultad de Ciencias Empresariales y Económicas

Carrera de Economía

Laboratorio de Mercado de Capitales

PULSO BURSÁTIL



WORLD

	Main Indices	Close	1 D*	5 D*	1 M*	YTD*	(US\$ Mill.)
\blacktriangle	Dow Jones (USA)	26,355.47	0.91%	2.24%	-0.49%	12.98%	7,262,937
\blacktriangle	Standard & Poor's 500 (USA)	2,937.78	1.08%	2.39%	0.20%	17.19%	25,097,527
A	NASDAQ Composite (USA)	7,976.88	1.30%	1.92%	-0.34%	20.22%	12,196,403
A	Stoxx EUROPE 600 (Europe)	383.18	0.89%	2.77%	1.33%	13.48%	9,320,817
A	DAX (Germany)	12,025.04	0.96%	2.77%	1.29%	13.88%	1,009,193
A	FTSE 100 (United Kingdom)	7,311.26	0.59%	2.76%	-1.29%	8.67%	1,594,245
A	CAC 40 (France)	5,532.07	1.21%	3.04%	3.23%	16.94%	1,542,111
A	IBEX 35 (Spain)	8,856.60	0.54%	1.25%	-0.46%	3.71%	502,243
•	MSCI AC Asia Pacific Index	152.27	-0.29%	0.78%	-2.13%	3.79%	17,546,039
A	HANG SENG (Hong kong)	26,523.23	3.90%	3.54%	1.42%	2.62%	2,407,222
A	SHANGHAI SE Comp. (China)	2,957.41	0.93%	2.20%	4.82%	18.59%	4,595,910
A	NIKKEI 225 (Japon)	20,649.14	0.12%	0.83%	-0.34%	3.17%	3,208,547
A	BOVESPA (Brazil)	101,200.90	1.52%	3.06%	-1.43%	15.15%	742,262
A	MERVAL (Argentine)	24,664.55	6.87%	-3.12%	-40.36%	-18.58%	13,896



	Currency	Price	1 D*	5 D*	1 M*	YTD*
A 1	Euro	1.1035	0.56%	-0.39%	-1.50%	-3.77%
A .	Yen	106.3900	0.42%	0.25%	0.42%	-3.01%
A :	Sterling Pound	1.2253	1.42%	0.34%	0.91%	-3.93%
▼ .	Yuan	7.1460	-0.46%	-0.27%	1.35%	3.89%
▼ 1	Hong Kong Dollar	7.8407	-0.05%	-0.06%	-0.07%	0.11%
▼ 1	Brazilean Real	4.0949	-1.75%	-1.76%	2.96%	5.69%
A .	Argentine Peso	56.0100	1.19%	-3.47%	23.21%	48.69%

*Legend: Variation 1D: 1 Day; 5D: 5 Days, 1M: 1 Month; YTD: Var.% 12/31/18 to date



	Commodities	Close	1 D*	5 D*	1 M*	YTD*
A	Oro (US\$ Oz. T) (LME)	1,552.42	0.34%	0.87%	6.06%	21.05%
\blacktriangle	Plata (US\$ Oz. T) (LME)	19.60	1.77%	6.81%	19.56%	26.49%
-	Cobre (US\$ TM) (LME)	5,584.50	0.00%	-1.56%	-1.34%	-6.13%
-	Zinc (US\$ TM) (LME)	2,215.00	0.00%	-1.93%	-3.90%	-12.05%
A	Petroleo WTI (US\$ Barril) (NYM)	56.26	4.30%	0.86%	3.08%	17.11%
-	Estaño (US\$ TM) (LME)	16,705.00	0.00%	6.00%	-1.19%	-14.42%
-	Plomo (US\$ TM) (LME)	1,982.25	0.00%	-3.96%	1.08%	-1.23%
▼	Azúcar #11 (US\$ Libra) (NYB-ICE)	11.01	-1.61%	-3.17%	-6.85%	-12.13%
A	Cacao (US\$ TM) (NYB-ICE)	2,269.00	1.07%	1.16%	-3.28%	-8.06%
A	Café Arábica (US\$ TM) (NYB-ICE) *Leyenda: Variación 1D: 1 Día; 5D: 5 Días, 1M: 1 Mes	96.60 s; YTD: Var.%	1.10% 31/12/17 a l	-0.97% a fecha	-2.57%	-15.52%



Equity

Alemania (Accior	nes del DA	X Index)							
Largest gains	Curr.	Price	▲%	Exchange	Largest losses	Curr.	Price	▼%	Exchange
TKA GY	EUR	10.995	3.48	Xetra	LIN GY	EUR	169.95	-0.32	Xetra
CON GY	EUR	111.98	3.30	Xetra	DTE GY	EUR	15.196	0.03	Xetra
DALGY	EUR	43.97	2.20	Xetra	MRK GY	EUR	97.98	0.14	Xetra
IFX GY	EUR	16.04	1.91	Xetra	BEI GY	EUR	116.35	0.39	Xetra
Europe (Stocks f	rom STOX	X EUROPE 60	10)						
Largest gains	Curr.	Price	▲ %	Exchange	Largest losses	Curr.	Price	▼%	Exchange
PIRC IM	EUR	4.973	6.42	Borsa Italiana	ILD FP	EUR	84.1	-5.53	EN Paris
ATL IM	EUR	24.03	5.91	Borsa Italiana	BDEV LN	GBp	599.6	-3.60	Londres
MT NA	EUR	13.44	5.86	EN Amsterdam	PGN PW	PLN	4.492	-3.23	Warsaw
EO FP	EUR	42.12	5.72	EN Paris	SCR FP	EUR	35.79	-1.95	EN Paris

Global Overview:

United States:

The United States markets closed the day with positive returns. The main indices, such as the Dow Jones (+0.91%) and SPX 500 (+1.08%), had a significant increase due to an improvement in the performance of the non-financial services sectors. President Donald Trump said he wants to avoid tensions with the Huawel company and would like to reach an agreement as soon as possible. Likeweis, the decrease in tension in Hongo Kong and the possible orderly exit of the United Kingdom from the European Union improved the outlook for future relations. In other news, the Fed published a report on the pace of growth in the United States where the most affected sector was manufacturing. The yield of the US Treasures to 10 years rose to US10 = RR more than in recent weeks. With respect to US companies, Tyson Foods Inc shares fell -7.8% after the largest meet processor in the US reduced its earnings forecast for 2019. Technological actions Additionally, PVH Corp. had the best yield + 9.13% in the S&P 500 index.

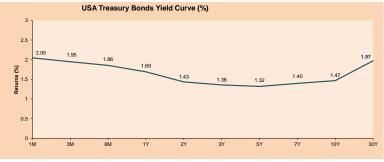
Europe:

The European market closed the transfer today, with a growth of + 0.89% in the Stoxs 50 European bread index. One of the main reasons that explains the growth of the index is that the British Parliament has blocked a Brexit without agreement. In this way the necessary majority was achieved to block Brexit, thanks to the support of a part of the conservative deputies, belonging to the British Premier party, Boris honson. On the other hand, political tensions in list ye expected to end after the "5 Stars" movement approved vesterday a coalition of government with the Democratic Party and placed Giuseppe Conte as prime minister. Likewise, the pound sterling appreciated by + 1.00% and moved away from its lows in three decades. The Community currency, the euro, appreciated at 9 - 4.06%. On the hand, according to a report by the European Environment Agency (EEA), which expects agricultural and livestock production to decrease and even have to be abandoned in some parts of the southern and Mediterranean regions of Europe due to the change climate. Agriculture and food-related industries and services provide more than 44 million jobs in the EU. This will cause a great impact on the European economy.

Asia:

Asian markets end the day with positive results, driven by the withdrawal of a law that caused protests in Hong Kong for a long time. The government in Hong Kong had proposed a law that caused complaints because it would allow crime suspects to be sent to mainland China, where the courts are controlled by the ruling Communist Party. This ended in protests that lasted 3 months already, with people stating that the Lam and Belging government were eroding the "high degree of autonomy" promised when former British colony returned to China in 1997. Protests have broadened to include demands for universal democracy and tun to resign. Until now, protests have interrupted travel, which increases the pressure related to the weakening of world trade. To avoid this, Executive President Carrie Lam confirmed plans for the withdrawal of the proposal. In this way, the Hang Seng indices of Hong Kong + 3.90%, the Shanghai Composite + 0.93%, the Nikkei of Japan + 0.12%, the Kospi Composite of South Korea + 1.16% ended upwards, among others.

ETFs	Curr.	Close	1D	5D	30 D	YTD	Exchange
SPDR S&P 500 ETF TRUST	USD	294.04	1.14%	1.78%	3.60%	18.75%	NYSE Arca
ISHARES MSCI EMERGING MARKET	USD	40.61	1.68%	2.97%	3.99%	4.76%	NYSE Arca
ISHARES IBOXX HIGH YLD CORP	USD	86.72	0.21%	-0.07%	1.87%	10.75%	NYSE Arca
FINANCIAL SELECT SECTOR SPDR	USD	26.90	0.98%	1.78%	0.82%	14.09%	NYSE Arca
VANECK GOLD MINERS	USD	30.95	1.91%	1.78%	8.22%	46.75%	NYSE Arca
ISHARES RUSSELL 2000 ETF	USD	147.84	0.80%	0.89%	-0.11%	11.10%	NYSE Arca
SPDR GOLD SHARES	USD	146.66	0.62%	1.03%	6.44%	20.96%	NYSE Arca
ISHARES 20+ YEAR TREASURY BO	USD	147.43	0.15%	-0.07%	6.35%	23.34%	NASDAQ GM
INVESCO QQQ TRUST SERIES 1	USD	188.33	1.44%	1.75%	4.21%	22.58%	NASDAQ GM
ISHARES NASDAQ BIOTECHNOLOGY	USD	101.21	0.06%	-1.62%	-1.06%	5.04%	NASDAQ GM
ENERGY SELECT SECTOR SPDR	USD	58.00	1.40%	2.38%	-1.02%	2.86%	NYSE Arca
PROSHARES ULTRA VIX ST FUTUR	USD	30.88	-9.31%	-8.53%	-16.56%	-62.22%	NYSE Arca
UNITED STATES OIL FUND LP	USD	11.71	4.37%	0.60%	2.99%	21.22%	NYSE Arca
ISHARES MSCI BRAZIL ETF	USD	41.19	3.16%	4.38%	-2.25%	9.20%	NYSE Arca
SPDR S&P OIL & GAS EXP & PR	USD	21.72	2.65%	2.21%	-2.34%	-17.65%	NYSE Arca
UTILITIES SELECT SECTOR SPDR	USD	63.75	0.09%	2.61%	7.52%	22.33%	NYSE Arca
ISHARES US REAL ESTATE ETF	USD	94.09	0.78%	2.71%	6.81%	27.42%	NYSE Arca
SPDR S&P BIOTECH ETF	USD	79.17	0.65%	-1.11%	-2.61%	10.34%	NYSE Arca
ISHARES IBOXX INVESTMENT GRA	USD	128.57	0.19%	-0.14%	2.96%	16.67%	NYSE Arca
ISHARES JP MORGAN USD EMERGI	USD	115.59	0.63%	1.42%	3.06%	14.83%	NASDAQ GM
REAL ESTATE SELECT SECT SPDR	USD	40.10	0.83%	3.03%	8.17%	31.13%	NYSE Arca
ISHARES CHINA LARGE-CAP ETF	USD	40.05	2.35%	3.09%	4.57%	3.52%	NYSE Arca
CONSUMER STAPLES SPDR	USD	61.62	0.90%	1.40%	6.81%	22.94%	NYSE Arca
VANECK JR GOLD MINERS	USD	42.74	1.71%	1.47%	3.99%	41.43%	NYSE Arca
SPDR BBG BARC HIGH YIELD BND	USD	108.25	0.23%	-0.08%	1.90%	11.52%	NYSE Arca
VANGUARD REAL ESTATE ETF	USD	93.92	0.84%	2.71%	7.26%	28.07%	NYSE Arca
GRAYSCALE BITCOIN TRUST BTC	USD	13.17	1.86%	11.05%	-9.79%	232.16%	OTC US



Source: Bloombero

.Capital Market Laboratory Coodinator: Economist Bruno Bellido Anicama .. Collaboration: Juan Carlos Figueroa, Alonso Butters, Jeanpiere León y Manuel Muñoz Najar e-mail: pulsobursatil@ulima.edu.pe facebook: www.facebook.com/pulsobursatil.ul Phone number: 4376767 Annex: 35340

The content of this document is just for informational purposes. The information and opinions expressed should not be conside r as recommendations for future decisions. Under any circumstances, the Capital Market Laboratory of University of Lima will be responsible for the use of the statements in this document.

UNIVERSIDAD DE LIMA

Facultad de Ciencias Empresariales y Económicas

Carrera de Economía

Laboratorio de Mercado de Capitales

PULSO BURSÁTIL



LIMA

Stocks

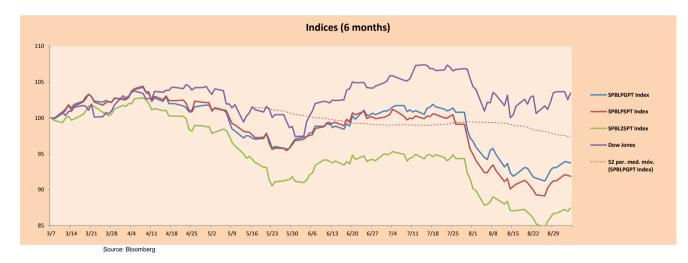
Ticker	Currency	Price	1D*	5D*	30D*	YTD*	Frequency	Volume (US\$)	Beta	Dividend Yield (%)	Price Earning	Market Cap. (M US\$)	Economic Sector*	Index Weight
ALICORC1 PE**	S/.	9.40	-1.05%	-0.53%	-5.53%	-3.42%	100.00%	700,994	0.60	2.55	19.02	2,370.84	Industrial	3.53%
ATACOBC1 PE**	S/.	0.18	5.23%	-3.21%	9.70%	-43.79%	47.37%	3,984	1.22	0.00	4.86	50.61	Mining	1.02%
BACKUSI1 PE**	S/.	23.70	0.85%	0.85%	1.72%	19.49%	84.21%	53,234	0.35	5.97	7.73	8,994.70	Industrial	0.82%
BAP PE**	US\$	205.00	0.00%	1.69%	-2.18%	-4.99%	100.00%	2,621,532	1.12	2.94	-	16,351.10	Diverse	5.82%
BVN PE**	US\$	15.31	0.20%	0.59%	0.07%	-4.56%	89.47%	117,805	1.62	0.75	-	4,219.97	Mining	5.88%
CASAGRC1 PE**	S/.	3.16	0.00%	0.00%	-3.36%	-21.86%	100.00%	1,470	0.44	0.40	21.68	78.77	Agricultural	1.31%
BBVAC1 PE**	S/.	3.23	0.00%	-0.31%	0.31%	-6.92%	100.00%	152,428	0.58	4.27	12.76	5,625.20	Finance	2.85%
CORAREI1 PE**	S/.	0.66	0.00%	6.45%	-2.37%	-0.60%	100.00%	21,377	0.90	9.29	3.51	309.60	Industrial	1.72%
CPACASC1 PE**	S/.	5.80	1.22%	3.57%	0.87%	-10.08%	84.21%	267,874	0.62	6.50	32.22	732.39	Industrial	2.38%
CVERDEC1 PE**	US\$	19.00	-1.25%	0.53%	-1.55%	-7.02%	89.47%	26,750	0.84	2.26	145.04	6,651.06	Mining	5.25%
ENGEPEC1 PE**	S/.	2.45	1.66%	4.26%	1.11%	31.02%	78.95%	3,815	0.70	4.17	13.44	2,058.10	Public Services	1.44%
ENDISPC1**	S/.	6.38	-1.09%	-1.54%	3.30%	24.32%	63.16%	37,640	0.65	3.55	10.40	1,205.59	Public Services	0.98%
FERREYC1 PE**	S/.	2.07	0.98%	0.98%	-1.90%	-12.14%	100.00%	415,643	0.81	8.49	7.24	597.66	Diverse	4.90%
GRAMONC1 PE**	S/.	1.65	0.00%	0.00%	-11.29%	-17.09%	89.47%	117,697	0.96	0.00	-	425.73	Diverse	4.05%
IFS PE**	US\$	41.40	0.00%	3.37%	7.25%	2.37%	73.68%	153,558	0.95	0.00	11.92	4,779.54	Diverse	7.22%
INRETC1 PE**	US\$	37.49	0.62%	-0.03%	4.17%	33.65%	100.00%	1,490,888	1.00	0.91	31.47	3,854.25	Diverse	5.28%
LUSURC1 PE**	S/.	16.25	1.56%	8.33%	13.48%	52.96%	89.47%	610,022	0.57	4.86	13.01	2,341.60	Public Services	1.81%
MINSURI1 PE**	S/.	1.45	0.00%	0.00%	-6.45%	9.85%	52.63%	103,509	1.42	5.22	2.67	1,237.05	Mining	3.09%
PML PE**	US\$	0.10	0.00%	5.56%	-13.64%	-45.71%	47.37%	1,706	1.38	0.00	-	25.06	Mining	2.12%
RELAPAC1 PE**	S/.	0.11	0.94%	1.90%	-2.73%	-15.08%	100.00%	11,644	0.62	0.00	-	263.41	Industrial	2.12%
SCCO PE**	US\$	31.65	1.41%	3.77%	-1.04%	8.61%	84.21%	20,573	1.47	6.46	16.84	24,467.31	Mining	2.14%
SIDERC1 PE**	S/.	0.55	3.77%	5.77%	-5.17%	13.87%	94.74%	35,445	1.45	18.56	5.98	199.85	Industrial	1.43%
TV PE**	US\$	0.14	3.70%	0.00%	-3.45%	-52.86%	78.95%	4,780	1.69	0.00	-	113.98	Mining	2.93%
UNACEMC1 PE**	S/.	2.32	0.00%	0.00%	1.44%	-9.34%	73.68%	32,781	0.51	2.24	11.16	1,248.20	Industrial	3.00%
VOLCABC1 PE**	S/.	0.46	5.75%	6.98%	0.22%	-35.21%	100.00%	287,730	1.31	2.97	-	554.91	Mining	5.90%
NEXAPEC1 PE**	S/.	3.10	0.00%	0.00%	-0.96%	-15.55%	26.32%	1,532	1.09	0.00	16.09	1,213.57	Mining	1.56%

Quantity of shares: 26	Up	13
Source: Bloomberg, Economática	Down	3
* Bloomberg Industry Classification System	Hold	10

		Close	1D*	5D*	30D*	YTD*	Beta
A	Mining Index	273.64	0.16%	1.37%	-0.89%	-3.93%	1.55
▼	Consumer Index	1,143.02	-0.36%	-0.25%	-0.36%	13.66%	0.37
A	Industrial Index	202.36	0.60%	1.18%	-2.64%	-10.82%	0.52
•	Banking and Financial Index	1,151.23	-0.65%	1.04%	-1.83%	-4.06%	1.12
A	Construction Index	221.57	0.43%	1.30%	-3.05%	-9.89%	0.48
A	Services Index	524.10	0.69%	2.76%	3.93%	31.81%	0.22
▼	Juniors Index	18.83	-0.79%	1.45%	-4.71%	-36.04%	0.36
A	Electric Index	511.65	0.68%	2.76%	3.93%	31.81%	0.22

^{*}Legend: Variation 1D: 1 Day; 5D: 5 Days, 1M: 1 Month; YTD: Var.% 12/31/18 to date





Capital Market Laboratory Coodinator: Economist Bruno Bellido Anicama Collaboration: Juan Carlos Figueroa, Alonso Butter, Jeanpiere León y Manuel Muñoz Najar e-mail: pulsobursatil@ulima.edu.pe facebook: www.facebook.com/pulsobursatil.ul Phone number: 4376767 Annex: 35340

The content of this document is just for informational purposes. The information and opinions expressed should not be consider as recommendations for future decisions. Under any circumstances, the Capital Market Laboratory of University of Lima will be responsible for the use of the statements in this document.

^{*} PER is used in the stock market and original currency of the instrument
*Legend: Variation 1D: 1 Day; 5D: 5 Days, 1M: 1 Month; YTD: Var.% 12/31/18 to date

Facultad de Ciencias Empresariales y Económicas

Carrera de Economia Laboratorio de Mercado de Capitales

PULSO BURSÁTIL



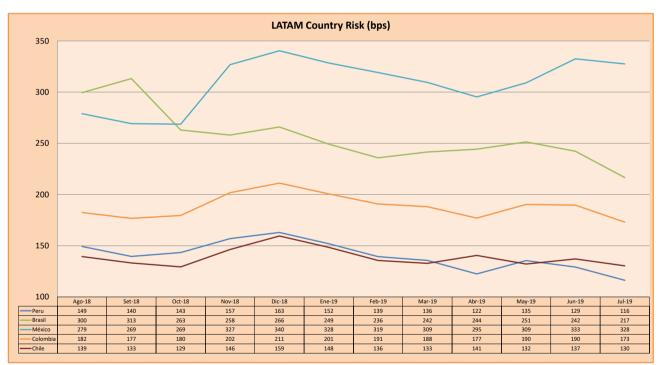
SOVEREIGN RATING

R	ISK RATIN	GS		
Moody's	S&P	Fitch		
Aaa	AAA	AAA	Prime	
Aa1	AA+	AA+		
Aa2	AA	AA	High credit quality	
Aa3	AA-	AA-	and some and some of the	
A1	A+	A+	Medium-high grade, with low credit	
A2	Α	Α	risk	
А3	A-	A-	risk	
Baa1	BBB+	BBB+	Moderate Credit Risk	
Baa2	BBB	BBB		
Baa3	BBB-	BBB-	The state of the s	
Ba1	BB+	BB+	16 h	
Ba2	BB	BB	It has speculative elements and it is	
Ba3	BB-	BB-	subject to substantial credit risk	
B1	B+	B+	to to assert desired assert to be an all to be a	
B2	В	В	It is considered speculative and it has	
В3	B-	B-	high credit risk	
Caa1	CCC+			
Caa2	CCC		Bad credit conditions and it is subject	
Caa3	CCC-	CCC	to high credit risk	
Ca	CC			
99	C			
		DDD		
C	D	DD	Very clouse to default or in default	

Source: Bloomberg

Latin America Credit Rating						
Clasificadora de riesgo						
Country	Moody's	Fitch	S&P			
Peru	A3	BBB+	BBB+			
Mexico	A3	BBB	BBB+			
Venezuela	С	WD	SD			
Brazil	Ba2	BB-	BB-			
Colombia	Baa2	BBB	BBB-			
Chile	A1	A	A+			
Argentine	Caa2 *-	CC	CCC-			
Panama	Baa1	BBB	BBB+			

Source: Bloomberg



Source: BCRP

Capital Market Laboratory Coodinator: Economist Bruno Bellido Anicama Support: Juan Carlos Figueroa, Alonso Butters, Jeanpiere León y Manuel Muñoz Najar e-mail: pulsobursatil@ulima.edu.pe facebook: www.facebook.com/pulsobursatil.ul Phone number: 4376767 Annex: 35340

The content of this document is just for informational purposes. The information and opinions expressed should not be consider as recommendations for future decisions. Under any circumstances, the Capital Market Laboratory of University of Lima will be responsible for the use of the statements in this document.