UNIVERSIDAD DE LIMA

Facultad de Ciencias Empresariales y Económicas

Laboratorio de Mercado de Capitales

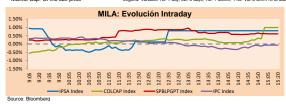
PULSO BURSÁTIL

Lima



MILA

	Main Indexes	Close	1 D	5 D	1 M	YTD	(US\$ bill)
	IPSA (Chile)	4,992.77	0.80%	-3.19%	-1.58%	-2.21%	142.24
	IGPA (Chile)	25,154.60	0.68%	-3.14%	-1.36%	-3.06%	178.63
	IGBC (Colombia)	13,129.34	1.05%	2.11%	1.26%	17.81%	99.68
	COLCAP (Colombia)	1,613.42	0.99%	2.19%	1.20%	21.68%	94.98
	S&P/BVL (Perú)*	19,402.99	0.61%	-0.01%	-0.27%	0.27%	88.63
	S&P/BVL SEL (Perú)	506.63	0.47%	0.52%	0.41%	-1.12%	69.70
	S&P/BVL LIMA 25	24,602.55	0.12%	-0.37%	0.70%	-7.19%	83.35
▼	IPC (México)	43,363.54	-0.10%	0.27%	-0.45%	4.14%	281.93
▼	S&P MILA 40	598.63	-3.56%	-2.63%	-2.62%	-1.64%	252.57
	*** 1 . 0 . 0/ // 1						

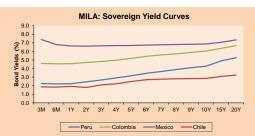


Price	1D*	5D*	30 D*	YTD*
3.3492	0.34%	-0.54%	-0.29%	-0.59%
723.88	-0.44%	1.07%	1.15%	4.37%
3,432.20	-0.47%	-0.56%	0.47%	5.61%
19.15	0.11%	-0.48%	-1.54%	-2.56%
	3.3492 723.88 3,432.20 19.15	3.3492 0.34% 723.88 -0.44% 3,432.20 -0.47% 19.15 0.11%	3.3492 0.34% -0.54% 723.88 -0.44% 1.07% 3,432.20 -0.47% -0.56% 19.15 0.11% -0.48%	3.3492 0.34% -0.54% -0.29% 723.88 -0.44% 1.07% 1.15% 3,432.20 -0.47% -0.56% 0.47%



Source: Bloomberg

Fixed Income			Bid Yield (%)	Ask Yield (%)	Duration
PERU 4.125 08/25/2027	USD	112.188	2.44	2.38	6.74
PERU 7.35 07/21/25	USD	126.991	2.34	2.27	4.79
PERU 8.75 11/21/33	USD	165.202	3.05	3.01	9.37
PERU 6.55 03/14/37	USD	146.198	3.11	3.08	11.27
PERU 5.625 11/18/2050	USD	145.971	3.27	3.25	17.39
CHILE 2.25 10/30/22	USD	100.566	2.10	2.01	2.87
CHILE 3.875 08/05/20	USD	101.548	2.05	1.68	0.77
CHILE 3.625 10/30/2042	USD	110.112	3.02	3.01	15.91
COLOM 11.75 02/25/20	USD	103.357	2.15	1.20	0.34
COLOM 11.85 03/09/28	USD	162.671	3.27	3.21	6.05
COLOM 10.375 01/28/33	USD	162.017	4.31	4.13	8.48
COLOM 7.375 09/18/37	USD	142.745	4.02	3.99	11.29
COLOM 6.125 01/18/41	USD	130.221	4.01	3.99	13.00
MEX 4 10/02/23	USD	106.081	2.42	2.33	3.64
MEX5.55 01/45	USD	121.662	4.161	4.15	14.64



Source: Bloomberg

Largest gains Exchange Price ▲% COLTEJER Colomb. COP 1105.00 9.95 PFN

0.87

18,058,725

4.82

ILLLIDGI	LIIIIa	FLIN	0.07	4.02
SCCO	Lima	USD	35.20	3.29
GRAMONC1	Lima	PEN	1.62	3.18
Per Turnover		Exchange	Amount ((US\$)
CHILE		Santia.	39,788,	722
BSANTANDER		Santia.	22,832,	859
EXITO		Colomb.	21,050,	688
SQM-B		Santia.	19.368.	818

Largest losses	Exchange	Amt.	Price	▼%
BANVIDA	Santia.	CLP	299.13	-6.75
ATACOBC1	Lima	PEN	0.19	-5.00
POMALCC1	Lima	PEN	0.08	-3.6
PODERC1	Lima	PEN	9.40	-3.59

Per Volume	Exchange	Volume
BSANTANDER	Santia.	329,876,441
CHILE	Santia.	290,125,285
COLBUN	Santia.	53,577,798
VAPORES	Santia.	38,254,354
AGUAS-A	Santia.	13.710.923

FALABELLA

TELEFBC1

Peru: The general BVL index ended today's session with a positive result of +0.61%. The index maintains a positive trend in local currency of +0.27%, while the adjusted yield in dollars amounts to +0.92%. Then, the S&P / BVL Peru SEL varied by +0.47%, while the S&P / BVL LIMA 25 rose +0.12%. The affected PEN spot S / 3.3492. Headline: Cofide will issue Peru's first sustainable bond for up to S / 100 million in three years.

Lima, october 22, 2019

Chile: The IPSA index ended the day with a negative return of + 0.80%. The sectors with the highest results were Materials (+ 2.89%) and Energy (+ 2.06%). On the other hand, the values with the best results were AES Gener SA (+ 3.36%) and Sociedad Química y Minera de C (+ 3.09%). Headline: Parliamentarians from regions will ask for increased resources in the Budget 2020 law.

Colombia: The COLCAP index closed the day today with a positive yield of + 0.99%. The sectors with the highest results were Energy (+ 2.48%) and Communication Se (+ 1.89%). On the other hand, the values with the best returns of the day were Ecopetrol SA (+ 2.56%) and Grupo de Inversiones Surameric (+ 2.26%). Headline: Colombiana Ecopetrol acquires 30% of Gato do Mato Brasil discovery.

Mexico: The MEXBOL index closed today with a negative yield of -0.10%. The sectors with the worst results were Public Services (-0.77%) and Communication Services (-0.65%). On the other hand, the values with the yields of the groups were Grupo México SAB de CV (-1.70%) and Gentera SAB de CV (-1.63%) Headline: Slim wins Pemex contract to build infrastructure in the Gulf for US \$ 69.8 M.



	Source: Bloomberg							
	ETFs	Curr.	Close	1D	5D	30 D	YTD	Exchange
N.	iShares MSCI All Peru Caped Index Fund	USD	34.59	0.46%	-0.09%	-0.06%	-0.75%	NYSE Arca
		USD	36.81	-0.97%	-5.06%	-3.06%	-9.40%	Cboe BZX
N.	Global X MSCI Colombia	USD	13.02	1.72%	1.36%	0.58%	18.88%	NYSE Arca
7	iShares MSCI Mexico Capped	USD	44.67	-0.29%	0.97%	2.15%	10.68%	NYSE Arca
N.	iShares MSCI Emerging Markets	USD	42.39	0.07%	1.12%	1.87%	9.35%	NYSE Arca
7	Vanguard FTSE Emerging Markets	USD	41.67	-0.07%	0.97%	1.68%	11.73%	NYSE Arca
N.	iShares Core MSCI Emerging Markets	USD	50.96	0.08%	1.35%	2.08%	9.16%	NYSE Arca
7	iShares JP Morgan Emerging Markets Bonds	USD	58.2	-0.15%	0.59%	1.06%	5.31%	Cboe BZX
7	Morgan Stanley Emerging Markets Domestic	USD	6.84	-0.58%	0.29%	4.76%	20.47%	New York



Source: Bloombera

Capital Market Laboratory Coodinator: Economist Bruno Bellido Anicama Collaboration: Juan Carlos Figueroa, Alonso Butters, Jeanniere León v Manuel Muñoz Naiar e-mail: pulsobursatil@ulima.edu.pe facebook: www.facebook.com/pulsobursatil.ul Phone number: 4376767 Annex: 35340

The content of this document is just for informational purposes. The information and opinions expressed should not be consider as recommendations for future decisions. Under any circumstances, the Capital Market Laboratory of University of Lima will be responsible for the use of the statements in this document.

UNIVERSIDAD DE LIMA

Facultad de Ciencias Empresariales y Económicas

Carrera de Economía

Laboratorio de Mercado de Capitales

PULSO BURSÁTIL



WORLD

	Main Indices	Close	1 D*	5 D*	1 M*	YTD*	(US\$ Mill.)
▼	Dow Jones (USA)	26,788.10	-0.15%	-0.88%	-0.55%	14.84%	7,565,132
▼	Standard & Poor's 500 (USA)	2,995.99	-0.36%	0.01%	0.13%	19.51%	26,007,009
▼	NASDAQ Composite (USA)	8,104.30	-0.72%	-0.55%	-0.16%	22.14%	12,723,822
A	Stoxx EUROPE 600 (Europe)	394.59	0.09%	0.14%	0.42%	16.86%	9,494,675
A	DAX (Germany)	12,754.69	0.05%	0.99%	2.30%	20.79%	1,068,502
A	FTSE 100 (United Kingdom)	7,212.49	0.68%	0.01%	-1.80%	7.20%	1,500,524
A	CAC 40 (France)	5,657.69	0.17%	-0.78%	-0.58%	19.60%	1,560,881
▼	IBEX 35 (Spain)	9,380.20	-0.24%	0.26%	2.19%	9.84%	524,247
A	MSCI AC Asia Pacific Index	160.12	0.38%	0.88%	0.47%	9.14%	18,409,473
A	HANG SENG (Hong kong)	26,786.20	0.23%	1.07%	2.15%	3.64%	2,443,751
A	SHANGHAI SE Comp. (China)	2,954.38	0.50%	-1.23%	-0.76%	18.46%	4,646,299
A	NIKKEI 225 (Japon)	22,548.90	0.25%	3.44%	2.13%	12.66%	3,401,302
A	BOVESPA (Brazil)	107,381.10	1.28%	2.77%	2.45%	22.18%	788,758
A	MERVAL (Argentine)	33,262.64	2.19%	6.16%	10.65%	9.80%	18,664



Source: Bloombers

	Currency	Price	1 D*	5 D*	1 M*	YTD*
▼	Euro	1.1125	-0.22%	0.83%	0.98%	-2.98%
▼	Yen	108.4900	-0.12%	-0.34%	0.86%	-1.09%
▼	Sterling Pound	1.2872	-0.68%	0.66%	3.16%	0.93%
A	Yuan	7.0769	0.01%	-0.07%	-0.21%	2.88%
▼	Hong Kong Dollar	7.8426	0.00%	-0.03%	0.08%	0.14%
▼	Brazilean Real	4.0830	-1.13%	-2.33%	-1.54%	5.38%
	Assessing Dans	E0 000E	0.000/	0.070/	0.500/	EE 740/

Argentine Peso 58.6625 0.28% 0.67% 3.5 *Legend: Variation 1D: 1 Day; 5D: 5 Days, 1M: 1 Month; YTD: Var.% 12/31/18 to date



Base: 23/07/19=100

	Commodities	Close	1 D*	5 D*	1 M*	YTD*
\blacktriangle	Oro (US\$ Oz. T) (LME)	1,487.65	0.21%	0.44%	-1.93%	16.00%
•	Plata (US\$ Oz. T) (LME)	17.52	-0.21%	0.65%	-2.64%	13.07%
-	Cobre (US\$ TM) (LME)	5,804.25	0.00%	1.12%	0.59%	-2.43%
-	Zinc (US\$ TM) (LME)	2,504.00	0.00%	1.86%	8.30%	-0.58%
A	Petroleo WTI (US\$ Barril) (NYM)	54.35	1.57%	2.78%	-6.03%	12.34%
-	Estaño (US\$ TM) (LME)	16,732.00	0.00%	0.52%	0.04%	-14.28%
-	Plomo (US\$ TM) (LME)	2,232.50	0.00%	4.10%	5.84%	11.24%
•	Azúcar #11 (US\$ Libra) (NYB-ICE)	12.18	-0.73%	-3.26%	0.91%	-7.38%
•	Cacao (US\$ TM) (NYB-ICE)	2,448.00	-1.05%	-2.93%	-1.01%	-0.81%
A	Café Arábica (US\$ TM) (NYB-ICE)	98.90	2.65%	4.71%	0.51%	-13.51%



Base: 23/07/19=100 Source: Bloomberg

Equity

-quity									
Alemania (Accior	nes del DAX	(Index)							
Largest gains	Curr.	Price	▲ %	Exchange	Largest losses	Largest losses Curr. Price	▼%	Exchange	
CON GY	EUR	124.1	4.13	Xetra	FRE GY	EUR	42.64	-2.70	Xetra
RWE GY	EUR	27.54	1.51	Xetra	WDI GY	EUR	116	-2.11	Xetra
HEN3 GY	EUR	95.06	1.32	Xetra	IFX GY	EUR	16.686	-1.62	Xetra
SIE GY	EUR	103.2	1.24	Xetra	DBK GY	EUR	7.189	-1.53	Xetra
Europe (Stocks f	rom STOV	V ELIDODE 60	10)						
				Freehanne		· · · · ·	Dalas		F
Largest gains	Curr.	Price		Exchange				▼%	Exchange
JE/LN	GBp	732	24.19	Londres	MNG LN	GBp	202.65	-7.04	Londres
MOR GY	EUR	104.2	6.22	Xetra	NEM GY	EUR	44.14	-6.56	Xetra
KNIN SE	CHF	156.3	5.18	SIX Swiss Ex	FME GY	EUR	57.92	-5.91	Xetra
SPI PW	PIN	319.2	4.66	Warsaw	AIBG ID	FUR	3.12	-4.88	FN Dublin

Global Overview:

United States:

The US market ended the day with its main indexes down, due to the uncertainty generated by the rejection of the parliamentafians of the United Kingdom to a motion to rectify the agreement reached with the EU to achieve a Breati with agreement. Among the shares that fell the most, McDonald's -4.6% fall due to a greater number of competitors in the market, and the renovation of 14,000 stores in the US. To increase he level of digitation in each of them, which involved an increase in operating costs of 2%, these two events generated that the company's earnings per share is \$ 2.11 vs. the \$ 2.21 estimated by analysts. The other side of the coin was the shares of Biogen Inc, which jumped + 16.11%, after the company reported that it sought the approval of regulators for the release of Alzheimer's treatment "Aducanumb," at the same time that she revealed updated treatment data, which reveals that one of the study subjects met the objectives of the experiment, both facts surprised the investors.

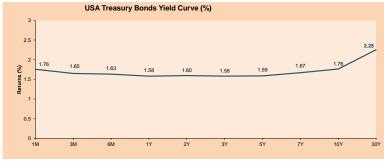
Europe:

The European market closed today's session upwards with a variation of + 0.13%, being driven by the energy (+1.37%) and communication services (+0.66%) sectors. On the other hand, the BBC portal published "the Government will abandon its Brexit bill and will press for a general election if parliamentarians vote against the planned timetable and the EU confirms a delay in leaving the United Kingdom'. In addition, according to the American newspaper, The Times "The bill is likely to overcome its first obstacle today with the support of expelled ex-foreis and rebels from the opposition, despite the confusion over the official position of the labor. A second vote, on whether to approve an express calendar, could derail the prime minister's plans." Finally, the BNG spokeswoman in Europe, Ana Miranda, addressed the European Commission warning that there would be serious environmental consequences of the Porta Do Sol tunnel in Vigo, Spain. "We want to ask the Commission tivalues the construction of a tunnel in the center of the city, which will mean increasing traffic and pollution, when the objectives of the Sustainable Growth programsurge just the opposite," Ana Miranda added.

Asia:

Asian markets closed the day with positive results, after investors felt an improvement in relations between the United States. The main indexes of Asia / Pacific had the following results. Nikkei up + 0.25%, Hang Seng up + 0.23% and ASX 200 up + 0.30%. The president of the United States, Donald Trump, and the president of China, Xi linging, will participate in the Asia-Pacific Economic Cooperation meetings in Chile in mid-November, where a partial trade agreement between the two is expected to be signed countries. In other news, the Huawei company will use its 56 technology to develop radars for cars since Chinese manufacturer wants to play a greater role in the car industry. Likewise, an "ecosystem" of sensors for the parts of the new cars will be implemented since the global car market has begun to spend billions of dollars in automating its products. Around 300,000 employees in India from state banks went on strike against government plans to consolidate the sector. The companies with the best results of the day were Daiwa House Industry Co Ltd (+ 2.48%) and Kobe Steel Ltd (+ 2.32%) with respect to the Nikkei 225 index.

ETFs	Curr.	Close	1D	5D	30 D	YTD	Exchange
SPDR S&P 500 ETF TRUST	USD	299.01	-0.33%	0.04%	0.24%	21.31%	NYSE Arca
ISHARES MSCI EMERGING MARKET	USD	42.39	0.07%	1.12%	1.87%	9.35%	NYSE Arca
ISHARES IBOXX HIGH YLD CORP	USD	87.14	0.02%	0.14%	0.01%	11.74%	NYSE Arca
FINANCIAL SELECT SECTOR SPDR	USD	28.42	-0.28%	1.17%	1.21%	21.15%	NYSE Arca
VANECK GOLD MINERS	USD	26.54	-0.15%	1.34%	-7.49%	25.84%	NYSE Arca
ISHARES RUSSELL 2000 ETF	USD	154.21	0.11%	1.86%	-0.44%	16.29%	NYSE Arca
SPDR GOLD SHARES	USD	140.20	0.29%	0.42%	-1.92%	15.63%	NYSE Arca
ISHARES 20+ YEAR TREASURY BO	USD	139.34	0.58%	-0.29%	-1.63%	16.78%	NASDAQ GM
INVESCO QQQ TRUST SERIES 1	USD	191.85	-0.80%	-0.86%	0.75%	25.12%	NASDAQ GM
ISHARES NASDAQ BIOTECHNOLOGY	USD	105.30	1.66%	2.77%	-0.17%	9.36%	NASDAQ GM
ENERGY SELECT SECTOR SPDR	USD	58.80	1.29%	1.20%	-4.05%	5.23%	NYSE Arca
PROSHARES ULTRA VIX ST FUTUR	USD	21.40	2.29%	-4.80%	-15.55%	-73.82%	NYSE Arca
UNITED STATES OIL FUND LP	USD	11.34	1.16%	2.53%	-7.05%	17.39%	NYSE Arca
ISHARES MSCI BRAZIL ETF	USD	43.85	2.45%	4.90%	3.91%	16.25%	NYSE Arca
SPDR S&P OIL & GAS EXP & PR	USD	21.05	1.64%	0.24%	-11.52%	-19.91%	NYSE Arca
UTILITIES SELECT SECTOR SPDR	USD	64.34	0.42%	1.63%	0.74%	24.42%	NYSE Arca
ISHARES US REAL ESTATE ETF	USD	95.05	-0.33%	1.84%	2.31%	29.64%	NYSE Arca
SPDR S&P BIOTECH ETF	USD	80.74	0.81%	2.38%	-2.38%	12.53%	NYSE Arca
ISHARES IBOXX INVESTMENT GRA	USD	127.07	0.17%	0.32%	0.19%	15.62%	NYSE Arca
ISHARES JP MORGAN USD EMERGI	USD	113.28	0.36%	0.07%	-0.69%	12.93%	NASDAQ GM
REAL ESTATE SELECT SECT SPDR	USD	40.06	-0.30%	1.88%	2.40%	31.87%	NYSE Arca
ISHARES CHINA LARGE-CAP ETF	USD	41.38	-0.81%	-0.39%	2.07%	6.96%	NYSE Arca
CONSUMER STAPLES SPDR	USD	60.96	0.03%	1.13%	1.06%	22.34%	NYSE Arca
VANECK JR GOLD MINERS	USD	36.39	0.36%	1.70%	-7.26%	20.42%	NYSE Arca
SPDR BBG BARC HIGH YIELD BND	USD	108.56	0.03%	0.17%	-0.09%	12.34%	NYSE Arca
VANGUARD REAL ESTATE ETF	USD	94.97	-0.29%	1.91%	2.44%	30.54%	NYSE Arca
GRAYSCALE BITCOIN TRUST BTC	USD	9.02	-0.55%	-2.80%	-29.53%	127.49%	OTC US



Source: Bloomberg

Capital Market Laboratory Coodinator: Economist Bruno Bellido Anicama
Collaboration: Juan Carlos Figueroa, Alonso Butters, Jeanpiere León y Manuel Muñoz Najar
e-mail: pulsobursatilgulima.edu.pe
facebook: www.facebook.com/pulsobursatil.ul
Phone number: 437676 Annex: 35340

universidad de lima

Facultad de Ciencias Empresariales y Económicas

Carrera de Economía

Laboratorio de Mercado de Capitales

PULSO BURSÁTIL



LIMA

Stocks

									Volume		Dividend	Price	Market Cap.		
	Ticker	Currency	Price	1D*	5D*	30D*	YTD*	Frequency	(US\$)	Beta	Yield (%)	Earning	(M US\$)	Economic Sector*	Index Weight
▼	ALICORC1 PE**	S/.	9.32	-0.85%	0.22%	0.22%	-4.24%	94.74%	28,431	0.61	2.58	18.90	2,370.76	Industrial	3.53%
•	ATACOBC1 PE**	S/.	0.19	-5.00%	-5.00%	1.06%	-40.99%	36.84%	10,538	#N/A N/A	0.00	5.15	53.60	Mining	1.02%
A	BACKUSI1 PE**	S/.	23.80	0.17%	-0.83%	-0.50%	21.91%	73.68%	6,324	0.33	6.22	7.76	9,013.75	Industrial	0.82%
A	BAP PE**	US\$	207.53	0.44%	-0.04%	-0.04%	-2.71%	100.00%	1,297,924	1.28	4.06	-	16,552.90	Diverse	5.82%
•	BVN PE**	US\$	14.10	-0.84%	-0.56%	-4.86%	-12.10%	94.74%	19,859	1.53	0.82	-	3,886.45	Mining	5.88%
-	CASAGRC1 PE**	S/.	2.96	0.00%	-2.31%	-5.13%	-26.81%	94.74%	1,577	0.49	0.43	17.38	74.45	Agricultural	1.31%
A	BBVAC1 PE**	S/.	3.33	0.30%	1.52%	2.15%	-4.03%	89.47%	33,738	0.56	4.14	13.16	5,851.47	Finance	2.85%
-	CORAREI1 PE**	S/.	0.80	0.00%	6.67%	15.94%	20.48%	100.00%	4,539	0.98	7.66	4.26	343.28	Industrial	1.72%
A	CPACASC1 PE**	S/.	6.43	0.47%	0.47%	10.86%	-0.31%	100.00%	9,597	0.66	5.86	35.72	818.83	Industrial	2.38%
A	CVERDEC1 PE**	US\$	17.95	1.99%	0.84%	-6.02%	-12.16%	100.00%	35,900	0.78	2.39	137.02	6,283.51	Mining	5.25%
▼	ENGEPEC1 PE**	S/.	2.49	-0.40%	0.40%	0.40%	33.16%	94.74%	6,773	0.74	4.10	13.66	2,110.50	Public Services	1.44%
-	ENDISPC1**	S/.	7.15	0.00%	0.00%	11.89%	39.32%	78.95%	89,372	0.65	0.00	11.66	1,363.23	Public Services	0.98%
A	FERREYC1 PE**	S/.	2.07	0.49%	0.00%	-1.90%	-12.14%	100.00%	90,894	0.82	8.49	7.24	603.03	Diverse	4.90%
A	GRAMONC1 PE**	S/.	1.62	3.18%	0.62%	-0.61%	-18.59%	84.21%	10,055	0.98	0.00	-	421.74	Diverse	4.05%
A	IFS PE**	US\$	40.81	0.52%	4.11%	-3.06%	0.91%	94.74%	158,649	0.97	4.29	11.64	4,711.42	Diverse	7.22%
-	INRETC1 PE**	US\$	36.03	0.00%	-1.29%	-1.83%	28.45%	100.00%	30,409	0.76	0.94	29.96	3,704.15	Diverse	5.28%
A	LUSURC1 PE**	S/.	22.60	0.44%	1.80%	39.08%	116.00%	94.74%	54,307	0.62	3.72	18.09	3,285.89	Public Services	1.81%
-	MINSURI1 PE**	S/.	1.44	0.00%	0.00%	-0.69%	9.09%	36.84%	81,452	1.34	5.26	2.67	1,239.56	Mining	3.09%
-	PML PE**	US\$	0.09	0.00%	-10.53%	0.00%	-51.43%	21.05%	6,570	1.36	0.00	-	22.43	Mining	2.12%
A	RELAPAC1 PE**	S/.	0.11	1.94%	-2.78%	-7.89%	-16.67%	100.00%	4,519	0.82	0.00	-	260.81	Industrial	2.12%
A	SCCO PE**	US\$	35.20	3.29%	2.03%	0.89%	20.80%	84.21%	65,328	1.33	5.81	18.72	27,211.67	Mining	2.14%
-	SIDERC1 PE**	S/.	0.65	0.00%	3.17%	12.07%	34.58%	84.21%	32,385	1.45	15.71	7.07	238.31	Industrial	1.43%
-	TV PE**	US\$	0.15	0.00%	-6.25%	-13.29%	-49.49%	84.21%	771	1.66	0.00	-	122.12	Mining	2.93%
\blacksquare	UNACEMC1 PE**	S/.	2.02	-5.16%	-3.81%	-8.18%	-21.06%	84.21%	63,987	0.61	2.57	9.72	1,096.57	Industrial	3.00%
▼	VOLCABC1 PE**	S/.	0.43	-1.16%	-2.75%	-5.13%	-40.14%	100.00%	107,051	1.60	0.00	-	2,016.99	Mining	5.90%
-	NEXAPEC1 PE**	S/.	3.50	0.00%	2.94%	6.71%	-4.66%	36.84%	43,326	1.12	14.83	18.34	1,380.98	Mining	1.56%

Quantity of shares: 26	Up	1
Source: Bloomberg, Economática	Down	- 6
* Bloomberg Industry Classification System	Hold	(
A SESTIMATE A STATE OF THE STAT		

^{**} PER is used in the stock market and original currency of the instrument *Legend: Variation 1D: 1 Day; 5D: 5 Days, 1M: 1 Month; YTD: Var.% 12/31/18 to date

Sectorial Indices

		Close	1D*	5D*	30D*	YTD*	Beta
	Mining Index	271.49	1.28%	-0.01%	-2.63%	-4.68%	1.45
▼	Consumer Index	1,118.25	-0.17%	-0.79%	-0.94%	11.20%	0.40
•	Industrial Index	201.29	-0.70%	-0.40%	-0.50%	-11.29%	0.56
A	Banking and Financial Index	1,165.64	0.79%	-0.19%	-0.44%	-2.86%	1.19
▼	Construction Index	219.58	-1.23%	-0.53%	0.22%	-10.70%	0.49
A	Services Index	617.86	0.06%	0.88%	16.44%	55.39%	0.23
	Juniors Index	15.41	0.39%	-9.41%	-5.86%	-47.66%	0.30
A	Electric Index	603.19	0.06%	0.88%	16.44%	55.39%	0.23

*Legend: Variation 1D: 1 Day; 5D: 5 Days, 1M: 1 Month; YTD: Var.% 12/31/18 to date





Capital Market Laboratory Coodinator: Economist Bruno Bellido Anicama Collaboration: Juan Carlos Figueroa, Alonso Butter, Jeanpiere León y Manuel Muñoz Najar e-mail: pulsobursatil@ulima.edu.pe facebook: www.facebook.com/pulsobursatil.ul Phone number: 4376767 Annex: 35340

The content of this document is just for informational purposes. The information and opinions expressed should not be consider as recommendations for future decisions. Under any circumstances, the Capital Market Laboratory of University of Lima will be responsible for the use of the statements in this document.

Facultad de Ciencias Empresariales y Económicas

racultad de Ciencias Empresariales y Economica:

PULSO BURSÁTIL



SOVEREIGN RATING

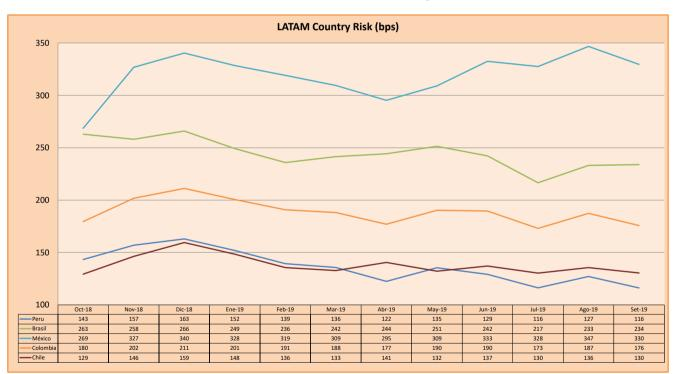
ĸ	ISK	KA	IIN	GS
		521		

Moody's	S&P	Fitch					
Aaa	AAA	AAA	Prime				
Aa1	AA+	AA+					
Aa2	AA	AA	High credit quality				
Aa3	AA-	AA-	The state of the s				
A1	A+	A+	no di biologia di silata i silata				
A2	Α	Α	Medium-high grade, with low credit				
А3	A-	A-	HSK				
Baa1	BBB+	BBB+					
Baa2	BBB	BBB	Moderate Credit Risk				
Baa3	BBB-	BBB-	The control of the control of the control of				
Ba1	BB+	BB+					
Ba2	ВВ	ВВ	It has speculative elements and it is				
Ba3	BB-	BB-	subject to substantial credit risk				
B1	B+	B+	to the second se				
B2	В	В	It is considered speculative and it has				
В3	B-	B-	high credit risk				
Caa1	CCC+	T T					
Caa2	CCC						
Caa3	CCC-	ccc	Bad credit conditions and it is subject				
400	CC		to high credit risk				
Ca	C						
		DDD					
C	D	DD	Very clouse to default or in default				
***		D					

Source: Bloomberg

Latin America Credit Rating								
Clasificadora de riesgo								
Country	Moody's	Fitch	S&P					
Peru	A3 BBB+		BBB+					
Mexico	A3	BBB	BBB+					
Venezuela	C WD		SD					
Brazil	Ba2	BB-	BB-					
Colombia	Baa2	BBB	BBB-					
Chile	A1	A	A+					
Argentine	Caa2 *-	CC	CCC-					
Panama	Baa1	BBB	BBB+					

Source: Bloomberg



Source: BCRP

Capital Market Laboratory Coodinator: Economist Bruno Bellido Anicama Support: Juan Carlos Figueroa, Alonso Butters, Jeanpiere León y Manuel Muñoz Najar e-mail: pulsobursati[@ulima.edu.pe facebook: www.facebook.com/pulsobursatil.ul Phone number : 4376767 Annex: 35340

The content of this document is just for informational purposes. The information and opinions expressed should not be consider as recommendations for future decisions. Under any circumstances, the Capital Market Laboratory of University of Lima will be responsible for the use of the statements in this document.