#### UNIVERSIDAD DE LIMA

Facultad de Ciencias Empresariales y Económicas

Carrera de Economi

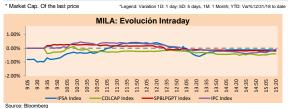
Laboratorio de Mercado de Capitales

## **PULSO BURSÁTIL**



### **MILA**

	Main Indices	Close	1 D	5 D	1 M	YTD	(US\$ bill)
₹	IPSA (Chile)	4,786.12	-0.12%	8.47%	-7.82%	-6.25%	124.57
₹	IGPA (Chile)	23,870.91	-0.16%	8.21%	-8.67%	-8.01%	154.35
•	IGBC (Colombia)	13,290.88	0.78%	0.36%	3.57%	19.26%	101.45
₹	COLCAP (Colombia)	1,600.49	-0.44%	-1.46%	1.39%	20.71%	99.28
₹	S&P/BVL (Perú)*	19,702.22	-0.21%	-0.07%	1.52%	1.82%	90.87
₹	S&P/BVL SEL (Perú)	508.99	-0.48%	0.09%	1.10%	-0.66%	71.79
₹	S&P/BVL LIMA 25	24,278.17	-0.16%	0.10%	-1.71%	-8.41%	85.38
	IPC (México)	43,613.78	0.03%	1.19%	1.01%	4.74%	278.29
₹	S&P MILA 40	574.47	-1.34%	3.57%	-7.45%	-5.61%	243.02
	* \$4-4-4 0 0645-16						

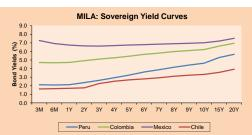


Currency	Price	1D*	5D*	30 D*	YTD*
▲ New Sol (PEN)	3.3835	0.20%	-0.15%	1.36%	0.43%
▲ Chilean Peso (CLP)	795.47	1.10%	0.06%	9.40%	14.69%
▲ Colombian Peso (COP)	3,442.70	0.09%	0.40%	-0.17%	5.94%
▲ Mexican Peso (MXN)	19.49	0.77%	0.71%	1.91%	-0.80%
*I agond: Variation 1D: 1 dos: ED:	E doug 1M: 1 Mos	oth, VTD, Vor	V 4 2 /24 /4 0 to 4	oto	



Base: 21/08/19=100 Source: Bloomberg

Fixed Income			Bid Yield	Ask Yield	
Instrument	Currency	Price	(%)	(%)	Duration
PERU 4.125 08/25/2027	USD	111.709	2.49	2.43	6.66
PERU 7.35 07/21/25	USD	126.195	2.41	2.35	4.71
PERU 8.75 11/21/33	USD	164.184	3.09	3.06	9.52
PERU 6.55 03/14/37	USD	144.883	3.17	3.15	11.16
PERU 5.625 11/18/2050	USD	144.72	3.31	3.30	17.57
CHILE 2.25 10/30/22	USD	100.175	2.26	2.12	2.83
CHILE 3.875 08/05/20	USD	101.3	2.24	1.77	0.69
CHILE 3.625 10/30/2042	USD	107.867	3.16	3.12	16.00
COLOM 11.75 02/25/20	USD	102.665	1.95	0.78	0.26
COLOM 11.85 03/09/28	USD	160.819	3.42	3.35	5.95
COLOM 10.375 01/28/33	USD	158.962	4.46	4.38	8.36
COLOM 7.375 09/18/37	USD	140.095	4.19	4.14	11.13
COLOM 6.125 01/18/41	USD	127.184	4.19	4.17	12.80
MEX 4 10/02/23	USD	105.851	2.45	2.36	3.57
MEX5.55 01/45	USD	120.824	4.209	4.193	14.49



Source: Bloomberg

Equity				
Largest gains	Exchange	Amt.	Price	▲%
TELEFBC1	Lima	PEN	0.67	8.06
PARAUCO	Santia.	CLP	1909.00	3.31
AGUAS-A	Santia.	CLP	353.99	3.05
		01.0		

Per Turnover	Exchange	Amount (US\$)
FALABELLA	Santia.	65,716,243
CHILE	Santia.	17,094,523
COPEC	Santia.	13,150,527
SQM-B	Santia.	12,605,717
BSANTANDER	Santia.	11,807,508

Largest losses	Exchange	Amt.	Price	▼%
ORO BLANCO	Santia.	CLP	2.22	-4.6
SALFACORP	Santia.	CLP	472.50	-4.56
EXITO	Colomb.	COP	16240.00	-4.47
IFS	Lima	USD	39.35	-4.26

Per Volume	Exchange	Volume
BSANTANDER	Santia.	198,841,491
CHILE	Santia.	149,311,113
VAPORES	Santia.	76,029,698
COLBUN	Santia.	46,399,352
FALABELLA	Santia.	14.157.556

#### MILA

Peru: The General BVL index ended today's session with a positive result of -0.21%. The index maintains a positive trend in local currency of +1.82%, while the adjusted yield in dollars amounts to +1.46%. Then, the S&P / BVL Peru SEL varied by -0.48%, while the S&P / BVL LIMA 25 varied by -0.16%. The PEN spot reached S / 3.3820. Headline: Gratuities will not be touched: MTPE rules out that 9% for EsSalud stops paying workers

Lima, november 20, 2019

Chile: The IPSA index closed the day today with negative yields of -0.12%. The sectors with the worst results were Communication services (-2.96%) and Non-basic consumer products (-1.98%). On the other hand, the most affected values were inversiones Safacorp SA (-4.56%) and Sociedad Química y Minera (-3.70%). Headline: Social crisis leads the market to reduce investment and consumption projections for next year.

Colombia: The Colcap index closed the day today with a negative return of -0.44%. The sectors with the worst results were Public Services (-2.01%) and Industrial (-1.89%). On the other hand, the most affected values were Almacenes Éxito (-4.47%) and Interconeconne Eléctrica SA (-3.75%). Headline: National strike in Colombia: why the protest of November 21 generates so much tension.

Mexico: The MEXBOL index closed today with a positive performance of + 0.01%. The sectors with the best results were Communication services (+ 0.81%) and Public services (+ 0.72%). On the other hand, the most affected values were Banco de Bajio (+ 1.9%) and Alpek SAB (+ 1.32%). Headline: México could "run away" from T-MEC, says Donald Trumo.



	Dase. 24/05/19=100							
	Source: Bloomberg							
	ETFs	Curr.	Close	1D	5D	30 D	YTD	Exchange
7	iShares MSCI All Peru Caped Index Fund	USD	34.59	-0.37%	0.79%	0.46%	-0.75%	NYSE Arca
7	iShares MSCI Chile Capped	USD	32.8	-0.03%	6.70%	-11.76%	-19.27%	Cboe BZX
7	Global X MSCI Colombia	USD	12.83	-0.65%	-1.21%	0.23%	17.15%	NYSE Arca
7	iShares MSCI Mexico Capped	USD	44.19	-0.38%	0.94%	-1.36%	9.49%	NYSE Arca
7	iShares MSCI Emerging Markets	USD	42.96	-0.44%	0.47%	1.42%	10.82%	NYSE Arca
7	Vanguard FTSE Emerging Markets	USD	42.26	-0.38%	0.57%	1.34%	13.31%	NYSE Arca
7	iShares Core MSCI Emerging Markets	USD	51.58	-0.50%	0.43%	1.30%	10.49%	NYSE Arca
7	iShares JP Morgan Emerging Markets Bonds	USD	58.32	-0.15%	0.36%	0.05%	5.53%	Cboe BZX
7	Morgan Stanley Emerging Markets Domestic	USD	6.84	-0.58%	-0.29%	-0.58%	20.47%	New York



Source: Bloomberg

Capital Market Laboratory Coodinator: Economist Bruno Bellido Anicama Collaboration: Juan Carlos Figueroa, Alonso Butters, Jeanpiere León y Manuel Muñoz Najar e-mail: pulsobursatil@ulima.edu.pe facebook: www.facebook.com/pulsobursatil.ul Phone number : 4376767 Annex: 35340

The content of this document is just for informational purposes. The information and opinions expressed should not be consider as recommendations for future decisions. Under any circumstances, the Capital Market Laboratory of University of Lima will be responsible for the use of the statements in this document.

#### UNIVERSIDAD DE LIMA

Facultad de Ciencias Empresariales y Económicas

Carrera de Economía

Laboratorio de Mercado de Capitales

## **PULSO BURSÁTIL**



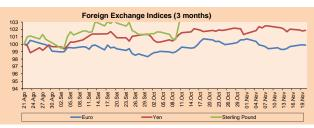
#### **WORLD**

							warket Cap.
	Main Indices	Close	1 D*	5 D*	1 M*	YTD*	(US\$ Mill.)
•	Dow Jones (USA)	27,821.09	-0.40%	0.13%	3.93%	19.26%	7,876,415
▼	Standard & Poor's 500 (USA)	3,108.46	-0.38%	0.47%	4.09%	24.00%	26,873,052
▼	NASDAQ Composite (USA)	8,526.73	-0.51%	0.53%	5.40%	28.51%	13,301,291
▼	Stoxx EUROPE 600 (Europe)	403.82	-0.41%	-0.50%	3.06%	19.60%	9,869,786
▼	DAX (Germany)	13,158.14	-0.48%	-0.54%	4.15%	24.62%	1,109,551
▼	FTSE 100 (United Kingdom)	7,262.49	-0.84%	-1.21%	1.57%	7.94%	1,512,077
▼	CAC 40 (France)	5,894.03	-0.25%	-0.22%	4.57%	24.59%	1,639,287
▼	IBEX 35 (Spain)	9,225.40	-0.37%	0.34%	-1.12%	8.03%	524,506
<b>A</b>	MSCI AC Asia Pacific Index	165.70	0.33%	0.86%	3.88%	12.95%	18,924,994
▼	HANG SENG (Hong kong)	26,889.61	-0.75%	1.20%	0.61%	4.04%	2,463,812
▼	SHANGHAI SE Comp. (China)	2,911.05	-0.78%	0.20%	-0.97%	16.73%	4,623,917
▼	NIKKEI 225 (Japon)	23,148.57	-0.62%	-0.73%	2.66%	15.66%	3,503,006
▼	BOVESPA (Brazil)	105,864.20	-0.38%	-2.31%	1.08%	20.45%	766,331
<b>A</b>	MERVAL (Argentine)	33,421.12	3.62%	-0.03%	4.54%	10.33%	18,716
	*Legend: Variation 1D: 1 Day; 5D: 5	Days, 1M: 1 Mont	h; YTD: Var.	% 12/31/18 t	o date		



	Currency	Price	1 D*	5 D*	1 M*	YTD*
▼	Euro	1.1072	-0.05%	0.59%	-0.70%	-3.44%
<b>A</b>	Yen	108.6100	0.06%	-0.19%	-0.01%	-0.98%
▼	Sterling Pound	1.2919	-0.05%	0.53%	-0.32%	1.29%
<b>A</b>	Yuan	7.0354	0.11%	0.17%	-0.57%	2.28%
▼	Hong Kong Dollar	7.8247	-0.04%	-0.04%	-0.23%	-0.09%
<b>A</b>	Brazilean Real	4.2032	0.09%	0.63%	1.78%	8.48%
<b>A</b>	Argentine Peso	59.7265	0.06%	0.01%	2.10%	58.56%

\*Legend: Variation 1D: 1 Day; 5D: 5 Days, 1M: 1 Month; YTD: Var.% 12/31/18 to date



	Commodities	Close	1 D*	5 D*	1 M*	YTD*
•	Oro (US\$ Oz. T) (LME)	1,471.70	-0.05%	0.56%	-0.87%	14.76%
▼	Plata (US\$ Oz. T) (LME)	17.14	-0.06%	0.99%	-2.36%	10.64%
-	Cobre (US\$ TM) (LME)	5,857.25	0.00%	0.80%	0.91%	-1.54%
-	Zinc (US\$ TM) (LME)	2,364.50	0.00%	-3.76%	-5.57%	-6.11%
<b>A</b>	Petroleo WTI (US\$ Barril) (NYM)	57.07	3.37%	-0.09%	6.65%	17.67%
-	Estaño (US\$ TM) (LME)	15,965.00	0.00%	-0.16%	-4.58%	-18.21%
-	Plomo (US\$ TM) (LME)	1,985.25	0.00%	-2.40%	-11.08%	-1.08%
<b>A</b>	Azúcar #11 (US\$ Libra) (NYB-ICE)	12.75	0.47%	-0.78%	3.91%	-3.04%
•	Cacao (US\$ TM) (NYB-ICE)	2,628.00	-0.94%	-1.02%	4.87%	6.31%
<b>A</b>	Café Arábica (US\$ TM) (NYB-ICE)	110.95	4.52%	-0.18%	11.28%	-6.09%



Equity									
Alemania (Accior	nes del DA	X Index)							
Largest gains	Curr.	Price	▲%	Exchange	Largest losses	Curr.	Price	▼%	Exchange
MUV2 GY	EUR	257.8	0.43	Xetra	LHA GY	EUR	17.26	-2.54	Xetra
SIE GY	EUR	114.82	0.33	Xetra	CON GY	EUR	121.54	-1.51	Xetra
ADS GY	EUR	273	0.31	Xetra	BAYN GY	EUR	69.15	-1.48	Xetra
DBK GY	EUR	6.599	0.17	Xetra	MTX GY	EUR	243.6	-1.38	Xetra
Europe (Stocks f	rom STOX	X EUROPE 60	0)						
Largest gains	Curr.	Price	▲ %	Exchange	Largest losses	Curr.	Price	▼%	Exchange
MCRO LN	GBp	1091.8	4.82	Londres	RHM GY	EUR	96.02	-7.05	Xetra
UBI FP	EUR	51.96	3.80	EN Paris	KOJAMO FH	EUR	14.92	-5.21	Helsinki
ARGX BB	EUR	133.2	3.42	EN Brussels	GLB ID	EUR	10.77	-4.69	EN Dublin
GETIB SS	SEK	166.4	3.39	Stockholm	NOVOB DC	DKK	368.75	-4.10	Copenhager

### **Global Overview:**

#### **United States:**

The US market closed the day with its main indexes down, because now investors expect the initial agreement between the US. and China will be sign next year and not this year, which would bring into effect the tariffs scheduled in December, and, on the other hand, the market looks forward to the outcome of the Federal Reserve monetary policy meeting. Among the shares that fell most, highlighted the action of Urban Dutflitters (1.5.5%), after the retailer's next increased only 1.4% to 9.587 million, below the \$1 billion expected by the market. Otherwise, the shares of Target Corp (+ 12.6%) and Lowe's Cos Inc. (+ 4%) were the ones that rose the most, after both companies in the retail sector raised their earnings for forcasts for the current year, due to the good results presented in the third quarter. In hord market, the Opera US T-Notes await syield to maturity drop 5.6 basis points to 1,730%, while the 2-year US T-Note reduced its 2.8 base yield to 1,568%. Finally, the price of an ounce of gold remained stable at \$1471.90 dollars.

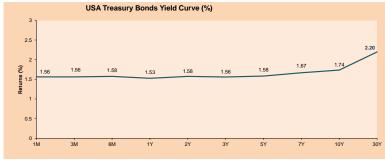
#### **Europe:**

European markets will end today with their main negative indexes, influenced by the latest announcements of President D. Trump to China. In the previous session, President D. Trump said that if China did not accept an agreement, it will increase tariffs on Chinese goods even more. This is in line with the pessimistic perspectives that China announced yesterday. Faced with these threats, China's Foreign Ministry counterattack the U.S. The Senate unanimously made a Bit to support protesters in Hong Kong, On the other hand, investors also monitor the development of the political trial against D. Trump. The US ambassador in the European Union, Gordon Sondland, assessed that Trump sent his personal lawyer seeking a "quid pro quo" with Ukraine. In relation to Europe, the European Central Bank warned in its Financial Stability Review that excessive financial risk taking and the Slowdown in bank profitability posed significant challenges for the eurozone economy. Thus, the STOXX600-0.41%, DAX -0.48%, CAC-0.25%, FTSE 100-0.84%, BEL 20-0.03% and the AEX-0.42%, among other indices.

#### Asia:

The Asian market ended the day with negative returns due to the announcement of the president of the United States, Donald Trump, threatened to increase tariffs on Chinese products if the two economic powers do not reach an agreement. Likewise, the People's Bank of China launched its new preferential interest rates for loans. The preferential rates of 1- and 5-years loans were reduced by 0.05%. The main Asia / Pacific indices had the following, Nikelie yields down 0.65%, Hang sen gad won by 0.75% and ASX 200 down by 1.35%. The chinese e-commerce giant, Allababa, raised up to 5 1.2 9 billion on a historical list in Hong Kong, and the largest sale of shares in the city in nine years. In other corporate news, Chinese aritics are accumulating losses on long-distance flights. For this reason, these aritines are addington on short and medium range flights to improve yields and market growth. The shares with the worst returns in the region were Nippon Yusen KK (4.18%) and T&D Holdings Inc. (-0.37%) by the Nikkei 225 index of Japan.

ETFs	Curr.	Close	1D	5D	30 D	YTD	Exchange
SPDR S&P 500 ETF TRUST	USD	310.81	-0.36%	0.55%	3.61%	26.10%	NYSE Arca
ISHARES MSCI EMERGING MARKET	USD	42.96	-0.44%	0.47%	1.42%	10.82%	NYSE Arca
ISHARES IBOXX HIGH YLD CORP	USD	86.34	-0.21%	-0.45%	-0.48%	11.18%	NYSE Arca
FINANCIAL SELECT SECTOR SPDR	USD	29.73	-0.47%	0.41%	4.32%	26.73%	NYSE Arca
VANECK GOLD MINERS	USD	27.34	0.40%	2.21%	2.86%	29.63%	NYSE Arca
ISHARES RUSSELL 2000 ETF	USD	158.56	-0.35%	0.26%	2.93%	19.57%	NYSE Arca
SPDR GOLD SHARES	USD	138.76	0.05%	0.57%	-0.74%	14.44%	NYSE Arca
ISHARES 20+ YEAR TREASURY BO	USD	140.60	1.03%	3.00%	1.67%	18.04%	NASDAQ GM
INVESCO QQQ TRUST SERIES 1	USD	202.15	-0.60%	0.28%	4.53%	31.84%	NASDAQ GM
ISHARES NASDAQ BIOTECHNOLOGY	USD	113.96	0.45%	3.06%	10.02%	18.35%	NASDAQ GM
ENERGY SELECT SECTOR SPDR	USD	59.11	1.09%	-1.12%	1.83%	5.78%	NYSE Arca
PROSHARES ULTRA VIX ST FUTUR	USD	16.56	1.47%	-5.91%	-20.84%	-79.74%	NYSE Arca
UNITED STATES OIL FUND LP	USD	11.90	2.85%	-0.50%	6.16%	23.19%	NYSE Arca
ISHARES MSCI BRAZIL ETF	USD	41.96	-0.10%	-1.04%	-1.96%	11.24%	NYSE Arca
SPDR S&P OIL & GAS EXP & PR	USD	20.70	0.53%	-5.48%	-0.05%	-21.24%	NYSE Arca
UTILITIES SELECT SECTOR SPDR	USD	63.20	0.60%	1.23%	-1.36%	22.21%	NYSE Arca
ISHARES US REAL ESTATE ETF	USD	93.27	-0.02%	1.97%	-2.19%	27.21%	NYSE Arca
SPDR S&P BIOTECH ETF	USD	87.49	0.32%	3.86%	9.24%	21.94%	NYSE Arca
ISHARES IBOXX INVESTMENT GRA	USD	127.47	0.18%	1.03%	0.76%	16.29%	NYSE Arca
ISHARES JP MORGAN USD EMERGI	USD	111.96	0.17%	0.08%	-0.45%	12.01%	NASDAQ GM
REAL ESTATE SELECT SECT SPDR	USD	38.86	0.05%	2.32%	-3.29%	27.92%	NYSE Arca
ISHARES CHINA LARGE-CAP ETF	USD	41.46	-0.53%	0.75%	-0.62%	7.17%	NYSE Arca
CONSUMER STAPLES SPDR	USD	61.71	0.23%	0.62%	1.26%	23.85%	NYSE Arca
VANECK JR GOLD MINERS	USD	37.79	0.93%	1.97%	4.22%	25.05%	NYSE Arca
SPDR BBG BARC HIGH YIELD BND	USD	107.57	-0.16%	-0.43%	-0.44%	11.82%	NYSE Arca
VANGUARD REAL ESTATE ETF	USD	93.20	-0.05%	1.94%	-2.15%	28.11%	NYSE Arca
GRAYSCALE BITCOIN TRUST BTC	USD	9.69	0.83%	-9.10%	6.84%	144.39%	OTC US



Source: Bloomberg

.Capital Market Laboratory Coodinator: Economist Bruno Bellido Anicama Collaboration: Juan Carlos Figueroa, Alonso Butters, Jeanpiere León y Manuel Muñoz Najar e-mail: pulsobursatil@ulima.edu.pe facebook: www.facebook.com/pulsobursatil.ul Phone number: 4376767 Annex: 35340

#### universidad de lima

Facultad de Ciencias Empresariales y Económicas

Carrera de Economía

Laboratorio de Mercado de Capitales

# **PULSO BURSÁTIL**



### LIMA

Stocks

Ticker	Currency	Price	1D*	5D*	30D*	YTD*	Francis	Volume (US\$)	Beta	Dividend Yield (%)	Price Earning	Market Cap. (M US\$)	Economic Sector*	Index Weight
ALICORC1 PE**	S/.	8.89	0.45%	-1.22%	-5.43%	-8.66%	Frequency 100.00%	343.985	0.62	2.70	17.09	2.245.37	Industrial	3.53%
ATACOBC1 PE**	S/.	0.09	0.45%	-1.22%	-25.00%	-53.42%	68.42%	3,009	#N/A N/A	0.00	4.03	152.74	Mining	1.02%
								-,					,	
BACKUSI1 PE**	S/.	25.60	0.99%	2.94%	7.74%	31.13%	73.68%	10,978	0.35	5.78	7.55	9,939.77	Industrial	0.82%
BAP PE**	US\$	206.10	-0.25%	1.18%	-0.25%	-3.38%	100.00%	1,587,761	1.29	4.08	-	16,438.84	Diverse	5.82%
BVN PE**	US\$	14.79	-1.07%	-2.05%	4.01%	-7.80%	84.21%	5,443	1.51	0.78	-	4,076.64	Mining	5.88%
CASAGRC1 PE**	S/.	2.60	0.39%	-3.35%	-12.16%	-35.71%	94.74%	2,299	0.66	0.49	15.26	64.73	Agricultural	1.31%
BBVAC1 PE**	S/.	3.40	0.00%	-1.16%	2.41%	-2.02%	94.74%	16,843	0.52	4.06	12.47	5,913.91	Finance	2.85%
CORAREI1 PE**	S/.	0.82	0.61%	4.46%	5.67%	27.33%	100.00%	13,273	0.90	8.02	3.99	335.42	Industrial	1.72%
CPACASC1 PE**	S/.	6.50	1.56%	0.00%	1.56%	0.78%	94.74%	23,079	0.66	5.80	36.11	819.61	Industrial	2.38%
CVERDEC1 PE**	US\$	17.50	-1.13%	-1.13%	-0.57%	-14.36%	89.47%	18,585	0.85	2.45	-	6,125.98	Mining	5.25%
ENGEPEC1 PE**	S/.	2.37	0.00%	0.08%	-3.89%	28.52%	78.95%	14,710	0.76	3.76	13.26	1,988.43	Public Services	1.44%
ENDISPC1**	S/.	7.20	0.00%	0.98%	0.98%	40.71%	73.68%	12,633	0.63	0.00	11.28	1,358.85	Public Services	0.98%
FERREYC1 PE**	S/.	2.14	0.99%	4.39%	6.41%	-7.00%	100.00%	363,263	0.93	4.79	8.04	617.10	Diverse	4.90%
GRAMONC1 PE**	S/.	1.34	2.29%	-4.96%	-14.65%	-32.66%	94.74%	54,400	0.83	0.00	-	345.31	Diverse	4.05%
IFS PE**	US\$	39.35	-4.26%	-2.72%	-3.08%	-2.70%	100.00%	30,529	0.98	4.45	11.32	4,542.87	Diverse	7.22%
INRETC1 PE**	US\$	35.00	0.00%	4.79%	-2.86%	24.78%	100.00%	1,566,035	0.70	0.97	28.80	3,598.26	Diverse	5.28%
LUSURC1 PE**	S/.	24.02	0.08%	4.43%	6.76%	129.57%	100.00%	287,587	0.63	3.50	19.23	3,456.94	Public Services	1.81%
MINSURI1 PE**	S/.	1.50	1.35%	1.35%	4.17%	13.64%	78.95%	1,567,404	1.32	5.05	6.49	1,278.11	Mining	3.09%
PML PE**	US\$	0.08	0.00%	6.67%	-5.88%	-54.29%	36.84%	18,631	1.33	0.00	-	21.11	Mining	2.12%
RELAPAC1 PE**	S/.	0.10	-1.96%	4.17%	-2.91%	-20.63%	100.00%	14,873	0.85	0.00	-	245.87	Industrial	2.12%
SCCO PE**	US\$	37.00	0.00%	-1.33%	9.73%	28.33%	94.74%	184,741	1.29	5.53	19.47	28,603.18	Mining	2.14%
SIDERC1 PE**	S/.	0.68	1.49%	4.62%	4.62%	40.79%	94.74%	36,642	1.42	15.01	7.73	246.78	Industrial	1.43%
TV PE**	US\$	0.14	0.00%	-9.68%	-6.67%	-52.86%	89.47%	55,233	1.69	0.00	-	113.98	Mining	2.93%
UNACEMC1 PE**	S/.	2.01	-0.50%	0.50%	-5.01%	-20.96%	89.47%	50,184	0.62	2.59	11.01	1,080.08	Industrial	3.00%
VOLCABC1 PE**	S/.	0.37	-1.86%	-2.63%	-13.95%	-47.89%	100.00%	23,823	1.47	0.00	-	1,952.00	Mining	5.90%
NEXAPEC1 PE**	S/.	3.30	0.00%	-2.94%	-5.71%	-10.11%	57.89%	29,260	1.09	15.73	31.55	1.289.55	Mining	1.56%

Quantity of shares: 26	Up
Source: Bloomberg, Economática	Down
* Bloomberg Industry Classification System	Hold
~	

		Close	1D*	5D*	30D*	YTD*	Beta
▼	Mining Index	284.38	-0.38%	-1.86%	6.09%	-0.16%	1.41
<b>A</b>	Consumer Index	1,098.31	0.42%	1.84%	-1.95%	9.22%	0.37
<b>A</b>	Industrial Index	200.58	0.94%	1.17%	-1.05%	-11.60%	0.60
•	Banking and Financial Index	1,166.52	-0.36%	0.66%	0.87%	-2.79%	1.23
<b>A</b>	Construction Index	213.15	0.95%	-0.29%	-4.12%	-13.31%	0.45
<b>A</b>	Services Index	635.98	0.23%	2.42%	2.99%	59.95%	0.19
<b>A</b>	Juniors Index	17.01	0.18%	2.16%	10.81%	-42.22%	0.18
<b>A</b>	Electric Index	620.87	0.23%	2.42%	2.99%	59.95%	0.19

<sup>\*</sup>Legend: Variation 1D: 1 Day; 5D: 5 Days, 1M: 1 Month; YTD: Var.% 12/31/18 to date





Capital Market Laboratory Coodinator: Economist Bruno Bellido Anicama Collaboration: Juan Carlos Figueroa, Alonso Butter, Jeanpiere León y Manuel Muñoz Najar e-mail: pulsobursatil@ulima.edu.pe facebook: www.facebook.com/pulsobursatil.ul Phone number: 4376767 Annex: 35340

The content of this document is just for informational purposes. The information and opinions expressed should not be consider as recommendations for future decisions. Under any circumstances, the Capital Market Laboratory of University of Lima will be responsible for the use of the statements in this document.

<sup>\*\*</sup> PER is used in the stock market and original currency of the instrument \*Legend: Variation 1D: 1 Day; 5D: 5 Days, 1M: 1 Month; YTD: Var.% 12/31/18 to date

#### Facultad de Ciencias Empresariales y Económicas

racultad de Ciencias Empresariales y Economica:

# **PULSO BURSÁTIL**



### **SOVEREIGN RATING**

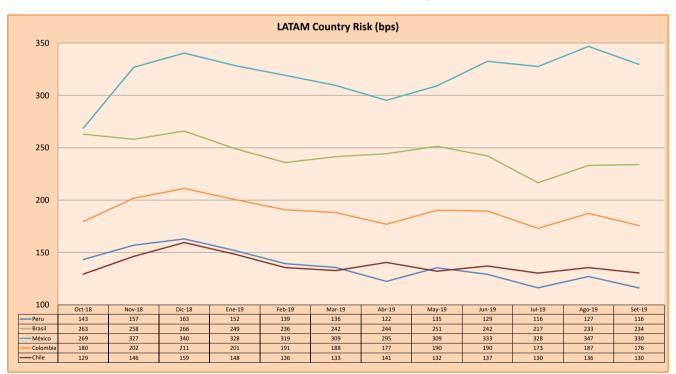
ĸ	ISK	KA	IIN	GS
		521		

Moody's	S&P	Fitch	
Aaa	AAA	AAA	Prime
Aa1	AA+	AA+	
Aa2	AA	AA	High credit quality
Aa3	AA-	AA-	The state of the s
A1	A+	A+	Bondium bish sunds with law andia
A2	Α	Α	Medium-high grade, with low credit
А3	A-	A-	HSK
Baa1	BBB+	BBB+	
Baa2	BBB	BBB	Moderate Credit Risk
Baa3	BBB-	BBB-	The control of the control of the control of
Ba1	BB+	BB+	
Ba2	ВВ	ВВ	It has speculative elements and it is
Ba3	BB-	BB-	subject to substantial credit risk
B1	B+	B+	to the second se
B2	В	В	It is considered speculative and it has
В3	B-	B-	high credit risk
Caa1	CCC+	T T	
Caa2	CCC		
Caa3	CCC-	CCC	Bad credit conditions and it is subject
400	CC		to high credit risk
Ca	C		
		DDD	
C	D	DD	Very clouse to default or in default
***		D	produced and the second

Source: Bloomberg

Latin America Credit Rating									
C	Clasificadora de riesgo								
Country	Moody's	Fitch	S&P						
Peru	А3	BBB+	BBB+						
Mexico	A3	BBB	BBB+						
Venezuela	С	WD	SD						
Brazil	Ba2	BB-	BB-						
Colombia	Baa2	BBB	BBB-						
Chile	A1	A	A+						
Argentine	Caa2 *-	CC	CCC-						
Panama	Baa1	BBB	BBB+						

Source: Bloomberg



Source: BCRP

Capital Market Laboratory Coodinator: Economist Bruno Bellido Anicama Support: Juan Carlos Figueroa, Alonso Butters, Jeanpiere León y Manuel Muñoz Najar e-mail: pulsobursati[@ulima.edu.pe facebook: www.facebook.com/pulsobursatil.ul Phone number : 4376767 Annex: 35340

The content of this document is just for informational purposes. The information and opinions expressed should not be consider as recommendations for future decisions. Under any circumstances, the Capital Market Laboratory of University of Lima will be responsible for the use of the statements in this document.