UNIVERSIDAD DE LIMA

Facultad de Ciencias Empresariales y Económicas

Carrera de Economi

Laboratorio de Mercado de Capitales

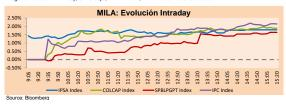
PULSO BURSÁTIL



MILA

	Main Indexes	Close	1 D	5 D	1 M	YTD	(US\$ bill)
•	IPSA (Chile)	4,366.36	1.79%	1.60%	-6.49%	-6.50%	106.16
•	IGPA (Chile)	21,807.93	1.50%	0.95%	-6.70%	-6.78%	136.85
₹	COLSC (Colombia)	991.60	-0.13%	-0.96%	-1.00%	1.39%	9.52
•	COLCAP (Colombia)	1,544.53	2.11%	-2.84%	-6.05%	-7.09%	95.06
•	S&P/BVL (Perú)*	18,837.40	1.85%	-0.57%	-6.98%	-8.23%	85.65
•	S&P/BVL SEL (Perú)	497.04	1.43%	-0.68%	-6.20%	-6.47%	66.55
•	S&P/BVL LIMA 25	24,255.70	0.38%	-0.88%	-6.28%	-5.81%	79.81
•	IPC (México)	43,404.76	2.20%	1.56%	-3.65%	-0.31%	270.85
₹	S&P MILA 40	511.67	-0.64%	-2.82%	-11.84%	-15.15%	216.51

*Legend: Variation 1D: 1 day; 5D: 5 days, 1M: 1 Month; YTD: Var% 12/31/19 to date

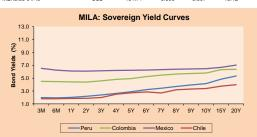


Currency	Price	1D*	5D*	30 D*	YTD*			
▼ New Sol (PEN)	3.4192	-0.13%	0.28%	1.40%	3.23%			
▲ Chilean Peso (CLP)	816.77	1.18%	0.81%	3.55%	8.65%			
▲ Colombian Peso (COP)	3,473.82	0.41%	0.64%	2.30%	6.00%			
▲ Mexican Peso (MXN)	19.54	0.44%	1.33%	3.83%	3.23%			
*Legend: Variation 1D: 1 day; 5D:	*Legend: Variation 1D: 1 day; 5D: 5 days, 1M: 1 Month; YTD: Var% 12/31/19 to date							



Base: 04/12/19=100 Source: Bloomberg

Fixed Income			Bid Yield (%)	Ask Yield (%)	Duration
PERU 4.125 08/25/2027	USD	116.425	1.77	1.77	6.55
PERU 7.35 07/21/25	USD	128.937	1.70	1.69	4.59
PERU 8.75 11/21/33	USD	171.488	2.54	2.54	9.41
PERU 6.55 03/14/37	USD	153.318	2.64	2.64	11.13
PERU 5.625 11/18/2050	USD	158.969	2.77	2.76	18.04
CHILE 2.25 10/30/22	USD	101.762	1.57	1.56	2.55
CHILE 3.875 08/05/20	USD	101.044	1.65	1.02	0.42
CHILE 3.625 10/30/2042	USD	115.178	2.73	2.71	16.06
COLOM 11.75 02/25/20	USD	100.763	-28.56	-93.83	0.01
COLOM 11.85 03/09/28	USD	163.949	2.89	2.83	5.73
COLOM 10.375 01/28/33	USD	161.375	4.24	4.10	8.45
COLOM 7.375 09/18/37	USD	151.832	3.43	3.41	11.21
COLOM 6.125 01/18/41	USD	139.743	3.442	3.438	13.29
MEX 4 10/02/23	USD	107.293	1.88	1.88	3.29
MEYS 55 01/45	LISD	131 71	3 608	3 607	15.12



Source: Bloomberg

Lima, March 4, 2020

Equity				
Largest gains	Exchange	Amt.	Price	▲ %
NAVIERA	Santia.	CLP	21.50	8.59
ILC	Santia.	CLP	6856.20	7.34
BAP	Lima	USD	198.08	5.67
HITES	Santia.	CLP	129.09	5.10

Per Turnover	Exchange	Amount (US\$)
PFBCOLOM	Colomb.	15,529,250
AGUAS-A	Santia.	11895037.77
CHILE	Santia.	9,069,143
SQM-B	Santia.	8544989.41
ECOPETROL	Colomb.	7,388,699

Por Volumo		Evohango	Volume	
MINEROS	Santia.	COP	3,355.00	-3.035
TV	Santia.	USD	0.10	-3.88
VOLCABC1	Santia.	PEN	0.48	-5
NORTEGRAN	Santia.	CLP	2.6	-11.77

Per Volume	Exchange	Volume
VAPORES	Santia.	213,951,720
ORO BLANCO	Santia.	193514373
BSANTANDER	Santia.	114,374,682
CHILE	Santia.	94213905
AGUAS-A	Santia.	35,769,875

MILA

Peru: The General Index of the BVL ended today's session with a negative result of -0.72%. The index maintains an annual cumulative negative trend of -10.25% in local currency, while the adjusted yield in dollars amounts to -13.54%. Then, the S&P / BVL Peru SEL varied by -0.23% while the S&P / BVL LIMA 25 by + 0.37%. The PEN spot reached S / 3.4228. Headline: MEM: Copper production in Peru will grow 20% in the next three years.

Chile: The IPSA index ended the day with a positive return of + 0.13%. The sectors with the best performance of the day were, Finance (+ 1.52%) and Materials (+ 0.63%) The actions with the best performance of the day were Corpbanca (+ 5.46%) and Engle Energia Chile (+ 3.52%). Headline: Coronavirus arrives in Chile: the first case in the Maule region is, confirmed

Colombia: The COLCAP index had a negative result of -1.55%. The sectors with the worst performance of the day were Products of first necessity (-5.91%) and Industrial (-4.17). The actions with the worst performance were Grupo Nutresa SA (-6.04%) and Avianca Holdings SA (-4.17%). Headline: Colombia increases the risk of transmission of coronavirus from "moderate" to "high".

Mexico: The MEXBOL index ended the day with a positive return of +0.58%. The sectors with the best performance were Materials (+2.76%) and non-basic consumer products (+2.41%). The actions with the best performance were Becle SAB (4.77%) and Grupo México SAB (+4.38%). Headline: The OECD cuts its growth forecast for Mexico in 2020.



	Base: 06/09/19=100							
	Source: Bloomberg							
	ETFs	Curr.	Close	1D	5D	30 D	YTD	Exchange
A	iShares MSCI All Peru Caped Index Fund	USD	32.5872	2.83%	-0.80%	-4.91%	-12.05%	NYSE Arca
A	iShares MSCI All Chile Caped Index Fund	USD	28.77	1.99%	1.66%	-7.46%	-13.68%	Cboe BZX
A	Global X MSCI Colombia	USD	11.97	1.01%	-4.24%	-8.14%	-13.88%	NYSE Arca
A	iShares MSCI Mexico Capped	USD	43.89	2.00%	0.07%	-6.12%	-2.53%	NYSE Arca
A	iShares MSCI Emerging Markets	USD	41.85	1.78%	0.43%	-1.71%	-6.73%	NYSE Arca
A	Vanguard FTSE Emerging Markets	USD	41.68	1.41%	0.12%	-1.49%	-6.27%	NYSE Arca
▲	iShares Core MSCI Emerging Markets	USD	50.11	1.56%	0.36%	-1.86%	-6.79%	NYSE Arca
A	iShares JP Morgan Emerging Markets Bonds	USD	54.73	1.33%	1.17%	-1.64%	-6.70%	Cboe BZX
A .	Morgan Stanley Emerging Markets Domestic	LISD	6.73	1 20%	0.15%	-2.46%	-3 72%	New York



Source: Bloomberg

Capital Market Laboratory Coodinator: Economist Bruno Bellido Anicama Collaboration: Alonso Butters, Luis Davila and Manuel Muñoz Najar e-mail: pulsobursatil@ulima.edu.pe facebook: www.facebook.com/pulsobursatil.ul Phone number : 4376767 Annex: 35340

The content of this document is just for informational purposes. The information and opinions expressed should not be consider as recommendations for future decisions. Under any circumstances, the Capital Market Laboratory of University of Lima will be responsible for the use of the statements in this document.

UNIVERSIDAD DE LIMA

Facultad de Ciencias Empresariales y Económicas

Carrera de Economía

Laboratorio de Mercado de Capitales

PULSO BURSÁTIL



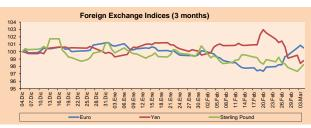
WORLD

	Main Indices	Close	1 D*	5 D*	1 M*	YTD*	(US\$ Mill.)
\blacktriangle	Dow Jones (USA)	991.60	4.53%	0.49%	-5.96%	-5.07%	7,597,065
\blacktriangle	Standard & Poor's 500 (EEUU)	3,130.12	4.22%	0.44%	-5.08%	-3.12%	25,834,587
\blacktriangle	NASDAQ Composite (USA)	9,018.09	3.85%	0.42%	-4.75%	0.51%	13,454,408
A	Stoxx EUROPE 600 (Europe)	386.30	1.36%	-4.53%	-7.69%	-7.10%	9,344,209
A	DAX (Germany)	12,127.69	1.19%	-5.07%	-8.69%	-8.46%	1,007,475
A	FTSE 100 (United Kingdom)	6,815.59	1.45%	-3.22%	-8.39%	-9.64%	1,411,736
A	CAC 40 (France)	5,464.89	1.33%	-3.86%	-7.92%	-8.58%	1,511,211
A	IBEX 35 (Spain)	8,910.00	1.12%	-4.37%	-6.83%	-6.69%	503,168
A	MSCI AC Asia Pacific Index	157.89	0.46%	-0.94%	-5.32%	-7.48%	19,406,760
▼	HANG SENG (Hong kong)	26,222.07	-0.24%	-1.78%	-2.11%	-6.98%	2,497,966
A	SHANGHAI SE Comp. (China)	3,011.67	0.63%	0.79%	6.87%	-1.26%	5,033,250
A	NIKKEI 225 (Japon)	21,100.06	0.08%	-5.91%	-9.52%	-10.81%	3,193,237
▼	S&P / ASX 200 (Australia)	6,325.38	-1.71%	-5.71%	-9.33%	-5.37%	1,261,315
A	KOSPI (South Korea)	2,059.33	2.24%	-0.84%	-4.91%	-6.29%	1,121,731



	Currency	Price	1 D*	5 D*	1 M*	YTD*
•	Euro	1.1136	-0.33%	2.34%	0.69%	-0.69%
A	Yen	107.5300	0.37%	-2.63%	-1.07%	-0.99%
A	Sterling Pound	1.2872	0.48%	-0.26%	-0.95%	-2.90%
•	Yuan	6.9245	-0.62%	-1.40%	-1.38%	-0.56%
A	Hong Kong Dollar	7.7725	0.02%	-0.27%	0.07%	-0.24%
A	Brazilean Real	4.5793	1.59%	2.91%	7.83%	13.62%
	Assessing Dans	00.0570	0.000/	0.4007	0.4007	4.450/

*Legend: Variation 1D: 1 Day; 5D: 5 Days, 1M: 1 Month; YTD: Var.% 12/31/19 to date



	Commodities	Close	1 D*	5 D*	1 M*	YTD*
•	Oro (US\$ Oz. T) (LME)	1,636.93	-0.24%	-0.25%	3.82%	7.89%
•	Plata (US\$ Oz. T) (LME)	17.22	-0.01%	-3.93%	-2.64%	-3.56%
-	Cobre (US\$ TM) (LME)	5,646.75	0.00%	0.03%	2.60%	-8.17%
-	Zinc (US\$ TM) (LME)	1,955.75	0.00%	-3.59%	-9.25%	-14.20%
•	Petroleo WTI (US\$ Barril) (NYM)	46.78	-0.85%	-4.00%	-6.96%	-22.56%
-	Estaño (US\$ TM) (LME)	16,741.50	0.00%	0.61%	3.24%	-2.54%
-	Plomo (US\$ TM) (LME)	1,893.25	0.00%	2.28%	3.06%	-1.06%
•	Azúcar #11 (US\$ Libra) (NYB-ICE)	13.47	-2.11%	-7.36%	-7.74%	-0.52%
•	Cacao (US\$ TM) (NYB-ICE)	2,626.00	-1.02%	-4.13%	-4.72%	3.35%
•	Café Arábica (US\$ TM) (NYB-ICE)	118.40	-3.11%	7.00%	18.16%	-10.24%



Largest gains	Curr.	Price	▲ %	Exchange	Largest losses	Curr.	Price	▼%	Exchange
BAYN GY	EUR	66.99	4.35	Xetra	CON GY	EUR	96.26	-2.21	Xetra
EOAN GY	EUR	11.212	3.70	Xetra	SAP GY	EUR	111.5	-1.28	Xetra
DAI GY	EUR	37.63	2.62	Xetra	HEI GY	EUR	52.86	-1.05	Xetra
HEN3 GY	EUR	86.56	2.61	Xetra	DBK GY	EUR	7.266	-1.02	Xetra
Europe (Stocks f	from STOX	X EUROPE 60	0)						
Largest gains	Curr.	Price	▲ %	Exchange	Largest losses	Curr.	Price	▼%	Exchange
#N/A	EUR	24.01	5.96	Xetra	OERL SE	CHF	8.165	-5.99	SIX Swiss I
ENEL IM	EUR	8.24	5.74	Borsa Italiana	FBK IM	EUR	8.85	-5.19	Borsa Italian
BNR GY	EUR	43.25	5.49	Xetra	PKN PW	PLN	59.04	-5.17	
		43.25							Warsaw
ORSTED DC	DKK	757.4	5.49	Copenhagen	DUFN SE	CHF	63.88	-5.14	SIX Swiss I

Global Overview:

United States:

The US markets closed today's session with losses despite the fact that the FED, the Federal Reserve Bank of the United States, announced an emergency cut of the reference The US markets closed today's session with losses despite the fact that the FED, the Federal Reserve Bank of the United States, announced an emergency cut of the reference rate by 50 basis points. Up on this irregularity regarding the negative profitability of the market against the incentive of rate includion, Peter Bookovar, chief investment officer of the firm Bleakley Advisory Group stated that "financial conditions would only be alleviated if market participants have sufficient confidence to take risks, but due to the enormous economic unknowns at the time, investors will continue to be risk averse, which will dilute the impact of the rate cut measure." Thus, US stocks fell and Treasury bonds reacted to this incentive; being the 10-year debt rate of the United States, the reference rate as risk-free for investments, the most affected, since it fell below 1%, being 0.99% as of the date of the report. Also, gold, another asset refuge, came to quote at \$1,044.04 an ounce, with a return of +2.9% compared to the previous day. On the other hand, Jerome Powell, president of the Fed, announced during a press conference that the US economy remains strong, but the outbreak of the consavirus will affect the entire activity "for some time." In this way, the main index S&P 500 (-2.81%), DJIA (-2.94%), Nasdaq (-2.99%) and Russell 2000 (-2.13%) closed down.

Europe:

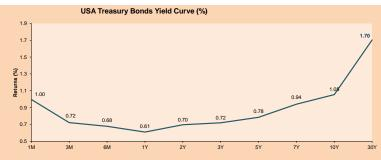
European markets ended today's session with positive variations, amid a new cut rate by the Fed in the face of the global detaileration caused by the spread of the coronavirus. The Federal Reserve decided to cut rates by 50 basis points in an attempt to improve slow growth. Market agents had inleady expected the FED's lower rates, with the range between 1½ and 1.25%. In economic data, Eurostat showed that the inflation of the eurozone in February decreased compared to last month and was in line with analyst expectations. This had a value of 1.2%, year on year, while in January It was 1.4%. This is explained by a reduction in energy prices of 0.3%. In corporate stocks, Qiagen, a German genetic testing company, 1/66, 7%. On the other hand, the trailian Bank BPM fell 8% after presenting its new business plan. In this way, the STOXX 600 + 1.37%, FTSE 100 + 0.95%, FTSE MIB + 0.43%, DAX + 1.08% and CAC + 1.12% ended up,

Asia:

ASIAG:

Asian markets closed today's session with mixed results as incentives for rate cuts from major central banks worldwide are pesented as a policy to protect and boost the world economy following the effects of the coronavirus outbreak. Investors responded positively to the cut in the rate of the cental reserve bank of Australia, whose cut was at the historical minimum of 0.5%. Similarly, the central bank of Malayias also reduced its overnight rate to 2.5%, the second cut of wear, in addition to the government's fiscal stimulus to support businesses and families. On the other hand, Asian investors await the teleconference call from the Gr group of finance ministers and central bankers for continuous policies coordinated in response to policies by the coronavirus. On the side of the coin market, the Australian Agree the launch of the rate cutting policy of its respective bank, appreciated at 0.6597 - as of the date of the report - compared to 0.6527 at the close of Monday, in corporate news, the Japanese automaker Honda announced a reduction in the production of two off its factories in Salama due to unforesene events regarding supplies not event from China because it was not supplied by insufficient labor affected by COVID-19. Thus, the main indexes Nikkel 225 (-1.22%) and Hang Seng (-0.03%) closed on losses; CSI 300 (+ 0.53%), ASX 200 (+ 0.69%) and Shanghai Composite (+ 0.74%).

ETFs	Curr.	Close	1D	5D	30 D	YTD	Exchange
SPDR S&P 500 ETF TRUST	USD	312.86	4.20%	0.44%	-3.47%	-2.80%	NYSE Arca
ISHARES MSCI EMERGING MARKET	USD	41.85	1.78%	0.43%	-1.71%	-6.73%	NYSE Arca
ISHARES IBOXX HIGH YLD CORP	USD	87.12	1.37%	0.74%	0.41%	-0.08%	NYSE Arca
FINANCIAL SELECT SECTOR SPDR	USD	27.79	3.31%	-2.66%	-7.89%	-9.71%	NYSE Arca
VANECK GOLD MINERS	USD	29.13	1.57%	-2.48%	2.00%	-0.51%	NYSE Arca
ISHARES RUSSELL 2000 ETF	USD	152.16	2.85%	-1.51%	-6.26%	-8.15%	NYSE Arca
SPDR GOLD SHARES	USD	154.16	0.18%	0.12%	3.91%	7.88%	NYSE Arca
ISHARES 20+ YEAR TREASURY BO	USD	154.67	-1.06%	3.09%	6.43%	14.52%	NASDAQ GM
INVESCO QQQ TRUST SERIES 1	USD	218.22	4.17%	0.80%	-1.87%	2.64%	NASDAQ GM
ISHARES NASDAQ BIOTECHNOLOGY	USD	121.68	4.69%	2.81%	5.06%	0.97%	NASDAQ GM
ENERGY SELECT SECTOR SPDR	USD	46.74	2.37%	-2.36%	-11.38%	-22.15%	NYSE Arca
PROSHARES ULTRA VIX ST FUTUR	USD	23.25	-8.79%	33.47%	73.51%	80.37%	NYSE Arca
UNITED STATES OIL FUND LP	USD	9.86	-0.30%	-3.24%	-6.01%	-23.03%	NYSE Arca
ISHARES MSCI BRAZIL ETF	USD	38.78	0.75%	-1.07%	-12.72%	-18.27%	NYSE Arca
SPDR S&P OIL & GAS EXP & PR	USD	14.90	0.27%	-6.11%	-20.87%	-37.13%	NYSE Arca
UTILITIES SELECT SECTOR SPDR	USD	68.72	5.67%	2.02%	-0.69%	6.34%	NYSE Arca
ISHARES US REAL ESTATE ETF	USD	95.12	3.82%	-0.09%	0.27%	2.19%	NYSE Arca
SPDR S&P BIOTECH ETF	USD	94.30	4.70%	3.03%	3.49%	-0.85%	NYSE Arca
ISHARES IBOXX INVESTMENT GRA	USD	133.39	0.14%	1.78%	2.37%	4.79%	NYSE Arca
ISHARES JP MORGAN USD EMERGI	USD	116.81	0.74%	1.31%	1.47%	2.70%	NASDAQ GM
REAL ESTATE SELECT SECT SPDR	USD	40.09	3.89%	0.28%	2.09%	3.67%	NYSE Arca
ISHARES CHINA LARGE-CAP ETF	USD	41.26	1.08%	1.33%	2.82%	-5.43%	NYSE Arca
CONSUMER STAPLES SPDR	USD	63.22	4.91%	2.51%	0.06%	0.38%	NYSE Arca
VANECK JR GOLD MINERS	USD	40.19	1.21%	-5.88%	-1.30%	-4.90%	NYSE Arca
SPDR BBG BARC HIGH YIELD BND	USD	108.40	1.33%	0.70%	0.26%	-0.15%	NYSE Arca
VANGUARD REAL ESTATE ETF	USD	94.28	3.78%	-0.25%	0.04%	1.61%	NYSE Arca
GRAYSCALE BITCOIN TRUST BTC	USD	10.04	0.40%	-3.09%	-5.15%	22.59%	OTC US



Source: Bloomberg

Capital Market Laboratory Coodinator: Economist Bruno Bellido Anicama Collaboration: Alonso Butters, Luis Davila and Manuel Muñoz Najar e-mail: pulsobursatil@ulima.edu.pe facebook: www.facebook.com/pulsobursatil.ul Phone number: 4376767 Annex: 35340

universidad de lima

Facultad de Ciencias Empresariales y Económicas

Carrera de Economía

Laboratorio de Mercado de Capitales

PULSO BURSÁTIL



LIMA

Stocks

Ticker	Currency	Price	1D*	5D*	30D*	YTD*	Frequency	Volume (US\$)	NAVIER Beta	Dividend Yield (%)	Price Earning	Market Cap. (M US\$)	Economic Sector*	Index Weight
COLSC (Colombia	S/.	8.75	-0.13%	-0.96%	-1.00%	1.39%	100.00%	1,783,680	0.66	2.74	16.82	2,181.00	Industrial	3.53%
ATACOBC1 PE**	S/.	0.16	3.23%	0.00%	-4.19%	-3.03%	70.00%	25,209	1.25	0.00	-	96.01	Mining	1.02%
BACKUSI1 PE**	S/.	27.00	0.04%	-3.57%	-15.60%	-5.26%	90.00%	19,813	0.53	5.51	7.96	10,773.46	Industrial	0.82%
BAP PE**	US\$	198.08	5.67%	4.47%	-5.22%	-6.86%	100.00%	312,211	1.30	4.24	-	15,799.15	Diverse	5.82%
BVN PE**	US\$	11.00	-1.52%	-11.29%	-14.73%	-28.10%	95.00%	35,168	1.23	0.76	-	3,031.98	Mining	5.88%
CASAGRC1 PE**	S/.	2.95	2.79%	-3.28%	1.37%	-2.64%	90.00%	3,651	0.82	0.43	13.76	72.68	Agricultural	1.31%
BBVAC1 PE**	S/.	3.30	0.30%	-2.08%	-2.37%	-3.79%	100.00%	118,151	0.49	4.18	12.60	5,680.04	Finance	2.85%
CORAREI1 PE**	S/.	0.85	0.00%	-5.56%	-5.56%	-6.59%	85.00%	277,309	0.77	0.00	4.13	344.70	Industrial	1.72%
CPACASC1 PE**	S/.	6.10	0.00%	1.67%	0.00%	-0.81%	90.00%	2,150	0.61	5.90	19.68	761.21	Industrial	2.38%
CVERDEC1 PE**	US\$	17.00	0.00%	3.03%	-7.61%	-11.92%	90.00%	22,780	1.03	2.52	-	5,950.95	Mining	5.25%
ENGEPEC1 PE**	S/.	2.22	0.00%	-3.48%	-6.72%	-3.48%	50.00%	197,358	0.59	4.02	11.49	1,843.13	Public Services	1.44%
ENDISPC1**	S/.	6.79	2.11%	2.11%	-3.00%	-7.62%	75.00%	10,724	0.47	3.39	10.64	1,268.09	Public Services	0.98%
FERREYC1 PE**	S/.	2.10	0.96%	5.00%	3.45%	-4.11%	100.00%	214,752	0.83	4.88	7.89	599.24	Diverse	4.90%
GRAMONC1 PE**	S/.	1.75	0.00%	-1.69%	6.71%	2.94%	100.00%	209,862	1.28	0.00	-	446.26	Diverse	4.05%
IFS PE**	US\$	39.40	2.34%	-1.50%	-6.30%	-3.67%	95.00%	20,410	0.92	4.44	-	4,548.64	Diverse	7.22%
INRETC1 PE**	US\$	34.20	0.59%	-4.87%	-8.19%	-5.00%	95.00%	284,004	0.66	1.00	28.47	3,516.01	Diverse	5.28%
LUSURC1 PE**	S/.	25.99	0.35%	3.96%	8.29%	0.93%	100.00%	631,433	0.55	4.62	20.80	3,701.41	Public Services	1.81%
MINSURI1 PE**	S/.	1.52	0.00%	-3.80%	-5.00%	-2.56%	100.00%	3,808	1.14	4.98	6.50	1,281.63	Mining	3.09%
PML PE**	US\$	0.08	0.00%	-6.25%	15.38%	33.93%	70.00%	650	1.38	0.00	-	19.79	Mining	2.12%
RELAPAC1 PE**	S/.	0.09	2.27%	-5.26%	-18.18%	-26.83%	85.00%	6,735	1.27	0.00	-	218.98	Industrial	2.12%
SCCO PE**	US\$	35.75	3.92%	1.91%	-6.54%	-15.74%	90.00%	7,150	1.45	4.48	18.62	27,636.85	Mining	2.14%
SIDERC1 PE**	S/.	0.90	0.00%	2.27%	1.12%	1.12%	100.00%	4,193	1.27	11.34	10.23	323.21	Industrial	1.43%
TV PE**	US\$	0.10	-3.88%	-17.50%	-30.77%	-42.77%	95.00%	56,672	2.06	0.00	-	79.88	Mining	2.93%
UNACEMC1 PE**	S/.	1.95	-0.51%	0.52%	3.83%	-1.86%	95.00%	604,045	0.61	2.67	9.89	1,036.89	Industrial	3.00%
VOLCABC1 PE**	S/.	0.48	-5.00%	1.93%	3.26%	6.74%	100.00%	380,476	1.81	0.00	-	2,001.87	Mining	5.90%
NEXAPEC1 PE**	S/.	3.20	0.00%	-4.48%	-5.88%	-7.25%	35.00%	5,136	0.81	0.00	30.24	1,239.03	Mining	1.56%

Quantity of shares: 26	Up	13
Source: Bloomberg, Economática	Down	5
* Bloomberg Industry Classification System	Hold	9
		5 9

^{**} PER is used in the stock market and original currency of the instrument *Legend: Variation 1D: 1 Day; 5D: 5 Days, 1M: 1 Month; YTD: Var.% 12/31/18 to date

	Close	1D*	5D*	30D*	YTD*	Beta
▲ Mining Index	252.66	0.73%	-3.72%	-8.40%	-17.07%	1.33
▲ Consumer Index	1,097.92	0.45%	-3.30%	-7.04%	-3.71%	0.38
▲ Industrial Index	206.68	0.17%	1.29%	2.72%	-2.10%	0.61
Banking and Financial	Index 1,137.74	5.06%	3.95%	-3.92%	-3.55%	1.31
▼ Construction Index	224.83	-0.18%	-0.15%	2.74%	-0.79%	0.52
Services Index	634.54	0.20%	0.82%	0.04%	-2.60%	0.20
▼ Juniors Index	14.56	-0.14%	-4.77%	0.62%	0.62%	0.18
▲ Electric Index	619.47	0.20%	0.82%	0.04%	-2.61%	0.20

^{*}Legend: Variation 1D: 1 Day; 5D: 5 Days, 1M: 1 Month; YTD: Var.% 12/31/19 to date





Capital Market Laboratory Coodinator: Economist Bruno Bellido Anicama Collaboration: Alonso Butter, Luis Davila and Manuel Muñoz Najar e-mail: pulsobursatil@ulima.edu.pe facebook: www.facebook.com/pulsobursatil.ul Phone number : 4376767 Annex: 35340

The content of this document is just for informational purposes. The information and opinions expressed should not be consider as recommendations for future decisions. Under any circumstances, the Capital Market Laboratory of University of Lima will be responsible for the use of the statements in this document.

Facultad de Ciencias Empresariales y Económicas

PULSO BURSÁTIL



SOVEREIGN RATING

RIS	SK RATING	GS
dy's	S&P	Fitch
a	AAA	AAA
4		

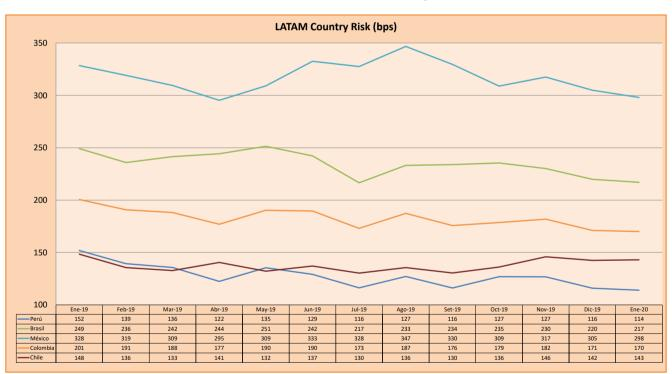
Aaa	AAA	AAA	Prime
Aa1 Aa2 Aa3	AA+ AA AA-	AA+ AA AA-	High credit quality
A1 A2 A3	A+ A A-	A+ A A-	Medium-high grade, with low credit risk
Baa1 Baa2 Baa3	BBB+ BBB BBB-	BBB+ BBB BBB-	Moderate Credit Risk
Ba1 Ba2 Ba3 B1 B2 B3	BB+ BB BB- B+ B	BB+ BB BB- B+ B	It has speculative elements and it is subject to substantial credit risk It is considered speculative and it has high credit risk
Caa1 Caa2 Caa3	CCC+ CCC- CC CC	ccc	Bad credit conditions and it is subject to high credit risk
c	D	DDD DD D	Very clouse to default or in default

Source: Bloomberg

NAVIERA

Latin America Credit Rating								
Clasificadora de riesgo								
Country								
Peru	A3	BBB+	BBB+					
México	Ba2	BB-	BB-					
Venezuela	С	WD	SD					
Brazil	Ba2	BB-	BB-					
Colombia	Baa2	BBB	BBB-					
Chile	A1	A	A+					
Argentine	Caa2 *-	CC	CCC-					
Panama	Baa1	BBB	BBB+					

Source: Bloomberg



Source: BCRP

Capital Market Laboratory Coodinator: Economist Bruno Bellido Anicama Support: Alonso Butters, Luis Davila and Manuel Muñoz Najar e-mail: pulsobursatil@ulima.edu.pe facebook: www.facebook.com/pulsobursatil.ul Phone number : 4376767 Annex: 35340

The content of this document is just for informational purposes. The information and opinions expressed should not be consider as recommendations for future decisions. Under any circumstances, the Capital Market Laboratory of University of Lima will be responsible for the use of the statements in this document.